

BIENNALE OF ELECTRONIC ARTS PERTH

. IMMERSION

BIDFEEL

SCREEN

BEAP 2002 - The Biennale of Electronic Arts Perth http://www.beap.org

John Curtin Gallery, Curtin University of Technology, Western Australia

ISBN 1740671570

Editor: Mr Paul Thomas

Sub Editors: Mr Chris Malcolm, Mr Oron Catts, Ms Pauline Williams

Images and artworks copyright of the artists.
Written text copyright the authors and Curtin University of Technology.

No material whether written or photographic may be reproduced, stored in a retrieval system or transmitted in any form or by any means without the written permission of the artists, authors or Curtin University of Technology. The opinions expressed in this catalogue are those of the authors and not necessarily those of BEAP, the John Curtin Gallery or Curtin University of Technology.

BEAP - The Biennale for Electronic Arts Perth was developed in collaboration with the John Curtin Gallery, Curtin University of Technology.

Catalogue published by the John Curtin Gallery, Curtin University of Technology

Design and Production: Square Peg Design & Illustration Printing: Daniels Printing Craftsmen Western Australia

All details correct at time of publication.

The John Curtin Gallery
Curtin University of Technology
GPO Box U 1987 PERTH
Western Australia 6845 Australia
Phone: +61 (0)8 9266 4155
Fax: +61 (0)8 9266 3878
Email: aallerv@curtin.edu.au

Webpage: www.johncurtingallery.com



The Biennale of Electronic Arts Perth, in partnership with the John Curtin Gallery and the Studio for Electronic Arts at Curtin University of Technology, features cutting edge work from international, national and regional contemporary arts practitioners. The inaugural thematic focus for BEAP was LOCUS – the place where we believe consciousness exists.

BEAP incorporates a series of international exhibitions, conferences, symposia and forums presenting the theoretical, cultural and philosophical basis of electronic arts practice, creating a platform for critical interrogations of concerns filtered through events including:

CAiiA-STAR's Fourth International Research Conference

- Consciousness Reframed 2002

The Aesthetics of Care? forum

CAiiA-STAR symposium

Innovations National Symposium Part 3 - Teaching in a Digital Domain

Coding the Spectacle forum



BEAP encouraged collaborations between individuals and groups to seek and promote interdisciplinary practice, both here in Australia and elsewhere. The exhibited works explore the boundaries of new technologies and present them to the public in a challenging and thought provoking way without advocating any one particular methodology or art practice.

BEAP shares an interest in the possibility of future exhibitions that explore aspects of electronic arts practice and in establishing research networks to communicate with other groups or individuals in Australia and overseas.

Paul Thomas

Director, BEAP 2002 Biennale for Electronic Arts Perth

P.Thomas@curtin.edu.au

BEAP – The Biennale of Electronic Arts Perth was developed in partnership with the John Curtin Gallery, Curtin University of Technology.

I gratefully acknowledge the support of our sponsors with special mention to: The Australia Council for the Arts' New Media Arts Fund and Visual Arts and Craft Board, ArtsWA, Sharp Corporation and Technology Precinct.

BEAP 2002 would not have been possible without the assistance of the following people. I would particularly like to thank the exhibition curators and the conference organisers.

 Immersion Curator
 Chris MALCOLM

 BioFeel Curator
 Oron CATTS

 Screen Curator
 Pauline WILLIAMS

Consciousness Reframed 2002 Director: Professor Roy ASCOTT
Consciousness Reframed 2002 Associate Director: Paul THOMAS
Consciousness Reframed 2002 Coordinator: Kay BOSANKO-SHEADY
BEAP Conferences Administration: Patti STRAKER
BEAP Conferences Assistant: Dawn FLOWER
BEAP Conferences Assistant: Lei BAKER

CD-ROM Developer/Designer: Thomas PAPP
Website Developer/Designer: Mark ALDERSON
Website Developer/Designer: Mark CYPHER

Professor Ted SNELL Dean of Art, John Curtin Centre: Installation Coordinator: Chris MALCOLM Collection Manager: Suellyn LUCKETT Education and Access Coordinator: Michelle SICILIANO Administrative Assistant: Patti STRAKER Curatorial Assistant: Kate HAMERSLEY Gallery Attendant: Nicole REID MAGENTA Gallery Marketing and Publicity: Catalogue Design: Square Peg Design & Illustration

Principal Partners of BEAP 2002

John Curtin Gallery, Curtin University of Technology CAiiA-STAR CAiiA - University of Wales College, Newport, UK STAR - University of Plymouth, UK SymbioticA, University of Western Australia

Paul Thomas
Director, BEAP 2002 Biennale of Electronic Arts Perth
P.Thomas@curtin.edu.au

Curtin University of Technology, through the John Curtin Gallery, is proud to be involved in the development and presentation of the inaugural Biennale of Electronic Arts Perth (BEAP). As a university of technology it is appropriate that Curtin continue its leadership in this field by examining the impact of the new digital technologies on all aspects of contemporary life. BEAP brings together the arts and sciences at the point of intersection where they are shaping our future. Through projects such as this we have the opportunity to bridge the gaps between disciplines and to encourage the development of new hybrid forms of intellectual engagement that will open up new debates and new possibilities.

At Curtin, research is interpreted within the framework provided by the first Director of the Western Australian Institute of Technology, Dr Haydn Williams: "the application of creative thinking and ingenuity to the solution of definable and practical problems in all fields of human endeavour", so the Arts and Humanities have always been central to our philosophy.

BEAP demonstrates that commitment to pushing at the boundaries of art, science and technology.

I would like to particularly thank the Australia Council for the Arts, ArtsWA and the Technology Precinct the main sponsors, for their support in realising this project, and to also thank all the other corporate sponsors, universities and individuals who have ensured its success. I would also like to congratulate Mr. Paul Thomas from the School of Art who has brought together such an exciting and challenging program of exhibitions, seminars and events. Congratulations also to curators Mr. Chris Malcolm, Mr. Oron Catts and Ms Pauline Williams and to all those who have given their time and energy to this project.

FOREWORD

Professor Lance Twomey AM

Vice-Chancellor Curtin University of Technology



Why do my eyes hurt?

The Biennale of Electronic Arts Perth (BEAP) explores new spatial paradigms that have evolved from an interrogation of the social re-evaluation of space. BEAP will be the catalyst for critical interrogations of issues that are filtered through the particular theme of Locus. This inaugural event is conceived as a contextualising forum that renegotiates perceptual constraints and develops new forms of consciousness.

Neo: Why do my eyes hurt?

Morpheus: You've never used them before.

Rest, Neo. The answers are coming....

Morpheus: This is the construct. It's our loading program. We can load anything from clothing, to equipment, weapons, training simulations, anything we need.

Neo: Right now we're inside a computer

program?

Morpheus: Is it really so hard to believe? Your clothes are different. The plugs in your

STATEMENT arms and head are gone. Your hair is changed. Your appearance now is

what we call residual self-image. It is the mental projection of your digital self.

Neo: This...this isn't real?

Morpheus: What is real. How do you define real? If your talking about what you can feel, what you can smell, what you can taste and see, then real is simply electrical signals interpreted by your brain. This is the world that you know. The world as it was at the end of the twentieth century. It exists now only as part of a neural-interactive simulation that we call the matrix.

You've been living in a dream world, Neo. This is the world as it exists today.... Welcome to the Desert of the Real

(Extract from The Matrix by Larry & Andy Wachowski)

Paul Thomas

DIRECTOR

5

Director of the Biennale for Electronic Arts Perth

The idea of place is now affected by computer generated and augmented virtual realities. Our skin has been replaced by digital devices and no longer maps the edge of consciousness. Formerly, consciousness was a product of our senses that converged around electrical impulses from the skin, the thin tissues of the cornea, the drum of the inner ear. The data on which consciousness is based is now being reorganised and reconstructed by way of input from peripheral devices.

Recently we migrated to a new universe, leaving the old world behind. However, bytes of information from the old reality persist. For example; one major influence on the way we still comprehend visual input data is via traditional perspectival constraints. One reason for this is that perspectival space is virtual in form. Though many artists have dealt with the reconfiguration of space to make us rethink the real, it is time to renegotiate inner and outer spatial constraints to allow us to perceive real space and cyberspace and more fully explore its potential.

Single-point perspective was the first virtual space. It prepared us for the new universe we are now entering by showing us that virtuality is a tangible liveable place. Brunelleschi (1460), with his peephole device, became one of the first to conceive of perspective. He developed a relationship with the mirror using it as a screen to create a defining process for manipulating space. The device consisted of a mirror and a painting made to represent the baptistery of San Giovanni. This small mixed media painting, said to be about 12 by 8cm, was not an ordinary work. The sky in the painting was made of polished silver. This was not done for an aesthetic reason, but for a purely practical one. There was a small hole the size of a lentil drilled in the back of the painting. The viewer turned their back on the baptistery of San Giovanni and looked through the hole into a mirror, placed at arms length. The viewer saw the baptistery seamlessly welded in to the background This device was one of the first perception defining virtual environments.

However, the virtuality of perspective is crude and limiting.

In a sense, perspective transforms psychophysiological space into mathmatical space. It negates the differences between front and back, between right and left, between bodies and intervening space ("empty" space), so that the sum of all the parts of space and all its contents are absorbed into a single "quantum continuum". It forgets that we see not with a single fixed eye but with two

constantly moving eyes, resulting in spheroidal field of vision. It takes no account of the enormous difference between the psychologically conditioned 'visual image' through which the visible world is brought to our consciousness, and the mechanically conditioned 'retinal image' which paints itself upon our physical eye.²

Perspective has had a commanding effect on the way we perceive the world. The importance placed on the subject/object relationship in systematic perspective not only alienates the viewer from the objects, but also the objects from one another. It freezes time to create the basis for the identification of space. The points in perspective, as Erwin Panofsky states, are devoid of all content and raise no questions of diversity. Nowhere in space can these points be realised; they demand we view the world only fictitiously or virtually.

Perspective has traditionally given the viewer the idea of being immersed in a depicted scene by creating the illusion of depth. The viewer can only enter a work conceptually, as one does in the case of a representational painting, with its metaphorical relationship to skin as the surface. In most cases this demands of the viewer some familiarity with a perspectival gaze. The viewer sees through a conditioned response towards a developed understanding, like looking through a window, or as though viewing a screen. The physical interface with what we call the real can be conceived of as data_in_space and becomes the consciousness factor. As new emerging means of display get closer to the retina, as the computer disappears, all that you will be left with is computer aided consciousness and computer vision.

It would probably be at least another generation or two before we have consensus on the shape of that space, but if we are to believe what art and science have been saying, it is probable that that space would exist in time, be an interactive process and organised horizontally with a geometry quite different from the Euclidean geometry of renaissance perspective. ³

Computer generated consciousness can redefine spatiality and repackage the stuff of our memories. The cognitive processing of perspectival traditions that only allows for this single generated viewpoint limits our criticality in the exploration of space. This tradition, when juxtaposed with the potential of virtual reality, changes our mass subjectivity in the way we engage in the perception and representations of things. The dataspatial

relationship that is to become part of our mass subjectivity needs to be initially constructed through cultural, critical and artistic concerns. This spatiality can be seamless, imaginative, phenomenological or inclusive. The change can come from the liquid nature of this dataspace and stem from its capacity for immersion.

The problems explored in relationship to this technology arise through the loss of orientation, denial of alterity and then disassociation. What we have is a spatial transformation of infinite smallness; the moving of one form into another carried out a pixel at a time. The denial can be seen in computer generated morphing 'which attempts to erase binarisms into the homogeneous, seamless, and effortless movement of transformation and implied reversibility'. Through this disassociation with spatial investigation to spatial assimilation a concern needs to develop, a new non-perspectival attitude to a spatiality that can re-explore the way we codify spatial experience.

Art is pro-active in the development of data-consciousness, which is of critical importance in reshaping the way we perceive. Its relevance is to social aspects of life; to create a bridge between the corporatised view of the developing computer generated consciousness and a social spatiality. The artists in the Biennale provide different views of spatiality that ask us to confront the perspectival effects on our consciousness. The work allows us to ask Neo question: "Why do my eyes hurt"?

There has been a significant spatial shift in recent years with artists and scientists reaching out beyond their own domains. This comes at a time when global economics, fuelled by new developments in science and digital technology, is providing increasing opportunities for artistic and technological interactivity. Artists have always been among the first to investigate the spatial effects of technological advances through their work, and using electronic and digital technologies for seeing and expressing ideas is becoming commonplace in the scientific arena. This mutual interest between artists and scientists can be seen in the use of the computer screen. This device has its own historical connections with the picture format that still suggests a way of looking at the world. Given all these factors there is now an exciting opportunity for developing collaborative partnerships for informing and inspiring society with the artist and scientist working together in the field of electronic arts.

Paul Thomas, Director of the Biennale for Electronic Arts Perth

- Hubert Damisch. The Origin of Perspective (The MIT press Cambridge Massachusetts) 1994 trans John Goodman
- Erwin Panofsky Perspective as
 Symbolic Form. (Zone Books New
 York) 1991 .trans Christopher S
 Wood pg 31
- 3. Don Foresta Souillac Charter http://mitpress.mit.edu/ejournals/Leonardo/isast/articles/s ouillac/malvy.html
- Vivian Sobchack "'At the Still Point of the Turning World': Meta-Morphing and Meta-Stasis," in Meta- Morphing: Visual Transformation and the Culture of Quick Change, ed. (Minneapolis: University of Minnesota Press, 2000), 131-158.



David CARSON Donna COX Char DAVIES Richie KUHAUPT + Geoffrey DRAKE - BROCKMAN Robert NIDEFFER Lynne SANDERSON Ken RINALDO STELARC Victoria VESNA + Jim GIMZEWSKI CSION WINGS OF DESIRE

PEOPLE ARE DISTRACTED BY OBJECTS OF DESIRE,

AND AFTERWARD REPENT OF THE LUST THEY VE INDULGED,

BECAUSE THEY HAVE INDULGED WITH A PHANTOM

AND ARE LEFT EVEN FARTHER FROM REALITY THAN BEFORE.

YOUR DESIRE FOR THE ILLUSORY COULD BE A WING,

BY MEANS OF WHICH A SEEKER MIGHT ASCEND TO REALITY.

WHEN YOU HAVE INDULGED A LUST, YOUR WINGS DROP OFF;

YOU BECOME LAME, ABANDONED BY A FANTASY.

PRESERVE THE WING AND DON T INDULGE SUCH LUST,

SO THAT THE WING OF DESIRE MAY BEAR YOU TO PARADISE.

PEOPLE FANCY THEY ARE ENJOYING THEMSELVES,

BUT THEY ARE REALLY TEARING OUT THEIR WINGS

FOR THE SAKE OF AN ILLUSION.

MEVL NA JAL LUDDIN RUMI

Curator sfOREWORD Chris MALCOLM

As we move into our twenty first western century we are on the threshold of unlocking many of the fundamental secrets of life as we know it. A species poised, as always we have been, on the edge of the void — the void of our own unknowing.

We have forever existed in our own constructed sense of the real. Struggling to codify, to make sense of our surroundings, we have relied on our understanding of the world in order to comprehend our place within it. This driving combination of our biological

fascination with change, and cultural obsession with technology, has seen the ability to augment our physical being evolve to the point at which we now find ourselves able to replicate biological systems through genetic—manipulative technologies. We have developed unprecedented powers to interfere with the fabric of life itself and control natural systems but what of ourselves individually. In what ways can the continuing developments in science and technology assist us in our development as human beings.

As a species we are hard-wired to detect the most subtle changes in the sensory datastream that informs our existence. We develop filters of perception to ignore much of this input - or at least to not respond to it - and yet it does not diminish the cumulative (subliminal) effect that these stimuli physically, and psychologically, have upon our being/consciousness. Our open eyes resoond to movement but when we shut them. what then do we see of the flux that is our mind? Within all of us exists the potential untarnished mirror - a state of mind existing beyond the emotional noise of conscious thought, a quietude where emotions are not attached to the unending stream of thoughts that pass through our neural gates, the membranes of our sensory organs, the skin of our being. Our western history is one of discovery, focused on what is out there beyond, rather than within ourselves, of shaping reality to fit with in our existing scheme - our own CONSCIOUSNESS

As anthropologist Luall Watson describes, we are a species obsessed with the new . Just as the invention of perspective in the fifteenth century allowed artists the unprecedented ability to induce sensations of immersion for viewers through the illusion of depth beyond the painted membrane of the canvas or panel - we are witnessing the development of entirely new ways of constructing, presenting and experiencing alternative realities - Virtual Realities. With the explosion of interdisciplinary collaboration where art, science and technology converge, artists are more than ever poised to profoundly transform our lives in unprecedented ways providing potential for our collective consciousness to evolve and reinvent itself anew.

Immersion offers a glimpse of the range of possibilities for new modes of communicating, for momentarily controlling input and presenting without distraction the timeless ideas that these artists strive to share.

The technology used in immersive environments merely sets the stage for digital mediation in tangible space. At times the technology is itself on display as with the prosthetic and robotic devices of Stelarc that augment his own physical being during live performances. When dormant these objects are displayed for their own palpable cuber/techno-aesthetic qualities. It also can be much less visible as in Char Daves oroundbreaking works Osmose and Eph m re. These interactive fully immersive virtual environments are mediated by technology (computers, head mounted display unit, projection equipment) but rather than celebrate the technology itself, it only serves to facilitate the embodied experience of the participants. As

Rather than deny our embodied mortality and our material embeddedness in nature, I seek, somewhat paradoxically through a highly technologicalised art form, to return people to their bodies and to the earth by using VR to refresh their own

the artist comments:

perceptions of an embodied being-in-theworld, to return them to a perceptual wonder at being there. ²

Ken Rinaldo is fascinated by the exploration of

evolving technological systems that move toward intelligence and autonomy and looks to the intersection of living and technological sustems in his immersive artificial life robotic installation Autopoiesis. Victoria Vesna in collaboration with leading nano-scientist Jim Gimzewski premieres a mock ZERN@INAVEFUNCTION nano dreams and nightmares focusing on the implications of nanotechnology a little understood emerging technology that has unprecedented potential for social, technological and environmental change. Richie Kuhaupt and Geoffrey Drake-Brockman provide opportunity to interact with the virtual in counterpoint to the more familiar sculptural presence of an actual full body cast in their collaborative installation Chromeskin. With innovative use of 3-D scanning technology and customised rendering software posited alongside traditional sculptural techniques Chromeskin

bridges the virtual and the physical with the viewer as the protagonist in what the artists refer to as reversed immersion. Utilising powerful digital animation techniques, Donna Coxcreates visualisations of cosmological events that will never be seen by human eyes. They assist our own conceptual understanding of what eventually becomes a widely accepted view of cosmological reality.

Cultures supply and inform the spectrum of possibilities for how consciousness is organised. The production of artworks employing some of the feedback-driven, autopoietic capabilities that we embody offers some leads to the solution of the problem of a technologically determined culture. If this kind of work can become complex enough, or if enough connectivity can be developed among these works – say over the internet – then is it possible that the system that thus evolved might in fact be conscious? And if so, what then? 3 Stephen Jones

The artists in *Immersion* utilise a wide range of technologies – familiar, new and emerging.
The investigation of the potential for our own immersion in alternative realities flows through much of the work. It brings together projects by artists who are redefining the possibilities through the development and subsequent application of technology – convergent disciplines that that can ultimately inform and inspire us all.

References:

- Mevl na Jal luddin Rumi (1207 1273) Mathnawi III, 2133-2138 Shambhala, London 1999, p 17.
- 2 Char Davies excerpt from *Reverie, Osmose and Eph m re: Br Carol Gighott interviews Char Davies*n.paradoxa, international feminist art journal (Vol 9.

 [Eco] Logical, 2002]

 Carol Gighettus Disserted of the Control for Oct. and
 - Carol Bighotti is Director of the Centre for Art and Technology Faculty, Emily Carr Institute for Art and Design, Vancouver, Canada.
- 3 Stephen Jones Towards a Philosophy of Virtual Reality: Issues implicit in Consciousness Reframed Leonardo (Vol 33, No.2, 2000)

David CARSON in collaboration with Brian McCLAVE + George MILLWARD

The Shylab 3-D stereoscopic video installation is the result of an exploration of relationships between astrophysics, art and mythology in regional Australia.

Skylab 2002 3-D stereoscopic video installation

This project investigates significant events from recent and archaic times that took place at two unique sites in Western Australia. Research for the project was conducted in relation to the specific sites, stories and museum artefacts from Esperance (the site of the crash landing of the NASA Skylab Space Station in 1979) and Wolfe Creek Crater (the world second largest meteor impact site). These loci are the magnetic field attracting disparate stories and ideas, a matrix connecting the ancient with the modern, the poetic with the scientific and the real with the imagined.

Skylab is a partnership between David Carson and international video artist Brian McClave working with ex-NASA atmoshhericphysicist and electronic musician George Millward.

This will be the world premiere of Skylab.

David CARSON 2002









CARSON + McCLAVE + MILLWARD Skylab 2002 (series of digital stills)





CARSON + McCLAVC + MILLWARD Shylab 2002 (digital still)
WHSON + McCLAVC + MILLWARD
Shulab 2002 (digital still)

For many years, artist and educator Donna Cox has collaborated with scientists, artists, and technologists to visualise the cosmos. This collective work includes excerpts from the IMAX movie, Cosmic Voyage that was nominated for an Academy Award in 1997

Cox sees the importance and impact of the artist's design of the scientific data. These images are often circulated to and viewed by millions of people: high technology visuals of the cosmos will provide a primary model of how people will understand and 'see' the universe for many years to come. In this sense, the artist plaus a critical role in the editing and presentation of the data, and these visualisations become integrated into culture as reality. Yet, many of these visualisations represent abstractions and mathematical models that can never be seen but he human eye. Time and Space are warped in order to orovide humans with a view of the unviewable. Through audience reinterpretation and cultural recycling, the visualizations evolve into a reality of their own


Given the circulation of such imagery to millions of people at one showing and millions more through rebroadcast and replay of movies, one can see that these cosmological visualisations not only inform culture, but also formulate cultural creation beliefs of science. In particular, the Big Bang and other "evolution of the universe" imagery provide a new cosmic creation myth for cultural consumption. Here, the artist plays a role in the digital 'painting' of the cosmos; while Science and Entertainment have become the patrons of the new digital creation story.

Donna COX 2002


Converging Art and Science: A Collection of Collaborative Works by Donna Cox

2002 DVD video

Donna COX



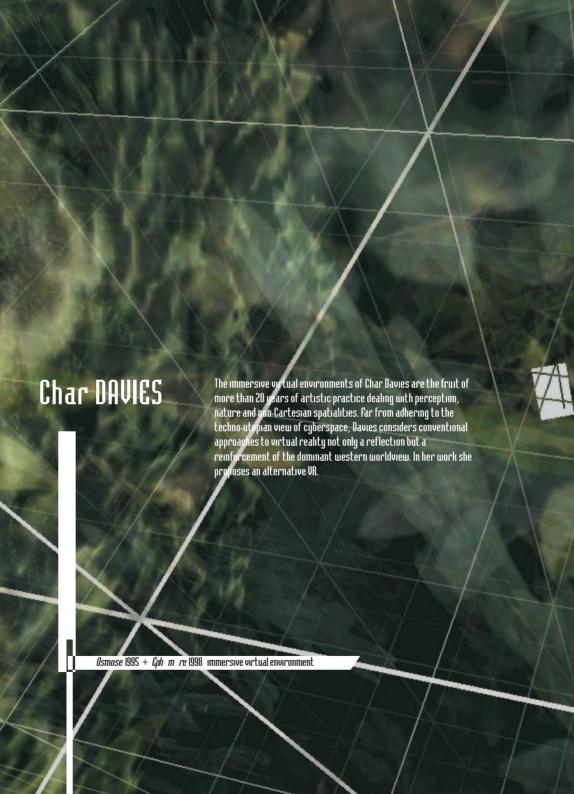
 $\textit{Supercluster} \circledcirc Smithsonian Institute + Motorola Foundation, 1996. visualisation by: Donna Cox and Bob Patterson, NCSA. simulation: Frank Summers, Princeton.$



Milhyway © National Centre for Supercomputing Applications and University of Illinois at Urbana-Champaign. visualisation by: Donna Cox, Bob Patterson and Stuart Levy, NCSA.










The strategies developed by Davies and her team include emphasis on full-body immersion in 360 degree spherical, enveloping virtual space, through the use of a wide-field-of-view stereoscopic head mounted display. Immersion in Davies environments depends on the body s most essential living act, that of breath. Through the wearing



of a motion tracking vest, participants are able to buoyantly float upward by breathing in, to descend by breathing out, and to change direction by subtlety shifting their centre of balance. The immersive experience is hugely affected by the presence of sound, localized in three dimensions and responsive in real-time to the participant s position in space, speed, proximity, direction of gaze and so on.



Experientially, there are two ways to engage with these works: firsthand, through visceral solitary immersion via the head mounted display; and as an audience member visiting the installation. In public exhibitions, the visual and aural explorations of each participant are projected in real-time so that an audience can follow the journey from the participant s subjective point-of-view. At the same time, the audience may also watch a shadow-silhouette of the participant sbody in motion, a stategy intended to emphasize the relationship between the participating subject s body and the resulting visual/aural effects - drawing attention to the body s grounding role in virtual space.

The current exhibition of *Osmose* and *Eph m re* at BEAP is the world premiere of both works running on a PC.

Char DAVIES 2002



Tree Pond, digital frame captured in realtime through HMD (head-mounted display) during live performance of immersive virtual environment Osmose 1995.







In English we speak of mines—sown—in fields or—laid somewhat akin to an egg, or perhaps a cunningly—laid trap. Mines are ontological devices: they lie in—wait for the future!—Such a concept is resonant with the old testament parable of the sowing of seed in which the germs—of the future are broadcast, as if by chance, across a varied range of terrain, some fertile and fruitful, and some stony and barren, an ecology of destiny.

Nigel HELYER


Whilst the physical geography of Islam acts as the historical context for the mytho-poetic spaces and narratives of the Old Testament so too, it acts as a repository for hundreds of thousands [perhaps millions] of landmines. Seed is a sonic installation that metaphorically collides our agricultural lexicon of the minefield, the narratives of the Old Testament and the contemporary disasters of military and ideological conflict by inviting the viewer/auditor to literally enter a sono-minefield.

Seed therefore proposes a place of complexity and ambiguity within which to contemplate the simplistic and unilateral position of current military and political events. It is after all sobering to consider that the death toll inflicted by landmines (principally in the developing world) is equivalent to the appalling destruction of the World Trade Centres - only repeated five times each year.

Nigel HELYER 2002

Seed 2001 interactive sound sculpture installation

above: *Seed* 2001 installation details next page: *Seed* 2001 installation detail



Chromeskin includes two distinct elements — a full size chrome-plated man, and a new device, called the Quadrascope. The physical Chromeskin is a freestanding figure with a chromium plated, mirror-finished surface produced via electroforming a metallic coating over a firebreglass bodycast. Another virtual Chromeskin exists inside the machine. This virtual Chromeskin was derived from a digital 3D model based on a laser surface scan of the same human body. Virtual Chromeskin is a sort of inverted immersion computer interface device.


The two aspects of *Chromeskin* are installed in a staged encounter between two aspects of human agency - physical and virtual - arranged at counterpoise. *Chromeskin* addresses a bifurcated reality/virtuality identity space in which the

post-industrial machine acts as both prototypical self and a human referent. The split-being *Chromeskin* — auto-reflecting, interiorless and null-surfaced — dwells in this definitional borderland and explores the ramifications of the technological absorption of self.

By placing the virtual chrome-plated man inside the Quadrascope, and positioning it alongside the real chrome-plated man, we have set the scene for a kind of collision between virtual and actual agents, which is played out with the audience as participants. All viewers are implicated in this work, it cannot be experienced without a contribution into its feedback loops — both real and virtual, www.chromeskin.net.au

Richie KUHAUPT and Geoffrey DRAKE-BROCKMAN 2002

Richie KUHAUPT + Geoffrey DRAKE-BROCKMAN



Chromeskin 2001 interactive digital sculpture installation

Chromeskin 2001 installation view National Gallery of Australia, Canberra next page – Chromeskin 2001 (detail)



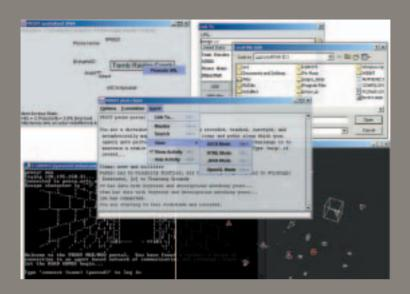
Robert NIDEFFER

http://proxy.arts.uci.edu/~nideffer

The term "agent" is used to describe software that filters and customizes data, creates user profiles, and tracks user behaviours. PROXY is a head-game about agents and agency that revolves around what the artist calls "unorthodox methods of information discovery, file-sharing, data mismanagement and role-play." While most of today is software agents are developed as closed systems for commercial purposes, PROXY is an open-ended, multi-agent development environment that others may freely extend. Once the agent is set up and the system is installed, players can import personal data and begin exploring. By facilitating distributed, collective, and slightly out-of-control data processing, PROXY is a reminder of what software agents can be: a playful exploration of identity, community, and information exchange, but one that raises rather serious questions about who we are and how we behave in online public space.

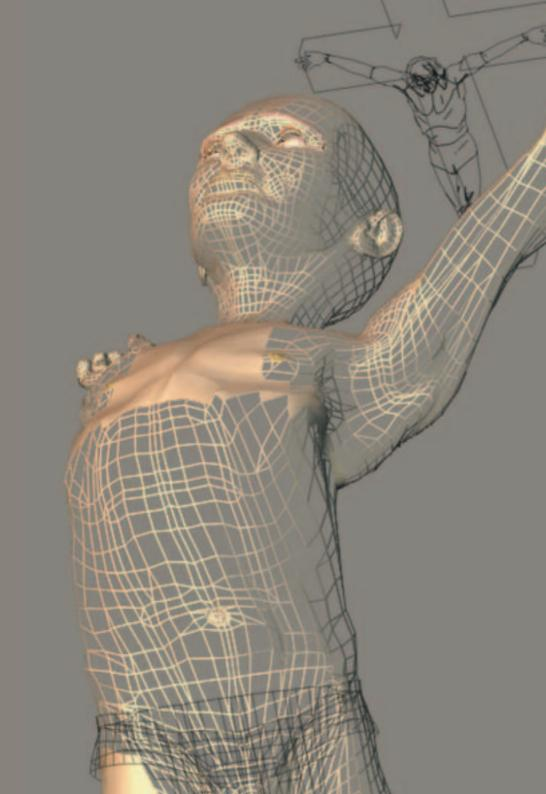
PROXY 2001 software/website creepy-comics.com 2002 software/website





creepy-comics.com is the parent company for a soon to be released episodic role-playing adventure game designed as a cross-platform digital comic. creepy-comics.com deals with the trials and travails of two main characters — Pustule and fester — as they navigate an unholy triumvirate of church, state and new media. Episode I State of Grace represents the first known—comics you can play.


Robert NIDEFFEF 2002



Ken RINALDO

Autopoiesis, consists of ten musical and robotic sculptures that interact with the audience and modify their behaviours based on both the presence of the participants in the exhibition and the communication between each separate sculpture. It is self making, a characteristic of all living systems. This series of robotic sculptures talk with each other through a hardwired network and audible telephone tones, which are a musical language for the group. Autopoiesis presents an interactive environment, which is immersive, detailed and able to evolve in real time by utilizing feedback and interaction from audience/participant members.

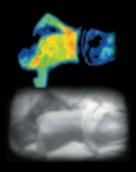
Autopoiesis 2000 artificial life robotic sculpture installation







Stage Three



warmen and market and the

slow wave sleep

Lynne SANDERSON

Somnolent Fantasies — The Sleeper is an interactive installation that takes the participant on a journey through the stages of sleep. The participant interacts with the sleeper by setting the time on a clock interface. This triggers the stage of sleep or the dream the sleeper is experiencing at that time. The sleeper controls image movement via data recorded at the Centre for Sleep Research.

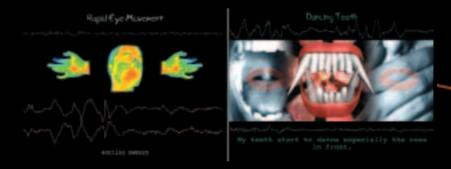
Past and present are synthesised by dream experience. There are strong links between

memory and emotion. Everyday we are reaching into the depths of our subconscious to let memory and imagination reveal our innermost secrets. The majority of sleepers have a lack of control over the content of their dreams. In dreams the experiences seem real to the sleeper, often leaving a profound impression on the person swaking life. This led me to the question – How can I remap the universal primal nature of the dreamstate so that others can experience it in the real world. Using medical data recorded in the sleep lab, I am attempting

Somnolent Fantasies - The Sleeper 2001 interactive digital installation



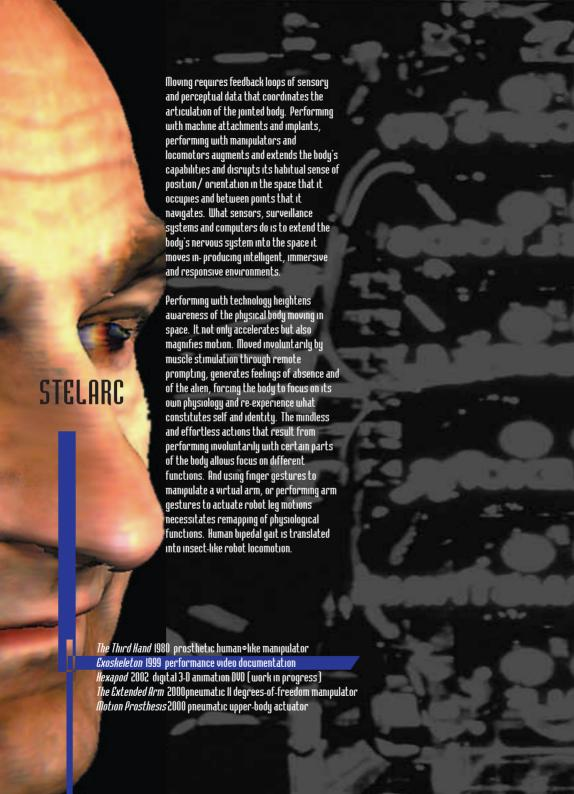
Sometimes I'll swim to the surface and struggle to wake up but I can't and I get sucked into another nightmare.





to remap elements to create a fluidity and motion that is born of the electrical energy of the human body. The meat has control – subconscious control. Mind control.

Somnolent Fantasies — The Sleeper is an ongoing exploration into the sleeping mind and how data generated in sleep can control elements of the real world

Lynne SANDERSON 2002









The impacts of societal transformations of Nanotechnology, which is not understood per se, are difficult to predict and essentially quite extreme in anticipated outcomes. Nanotechnology has no well articulated vision or direction and is generally not understood as a common human experience. The ZGRO • WAVEFUNCTION project explores, as part of it evolution, dreams, nightmares and visions in a manner similar to quantum mechanics. The particle that penetrates the quantum wall has a probability to reflect to transmit through the barrier with a zillion possible outcomes in between.

To the artist and the scientist this becomes the magnetic realm worthy of exploration.

ZERD • WAVEFUNCTION is a set of wavefunctions of human existence and of technology and science woven together in a dynamically transforming landscape with probabilities of being and flonbeing of time and flotime. The project **ZERO • WAVEFUNCTION** represents an exploration of the unpredictable where both artist and scientist are willing to be conceptually changed in their vision, hopes and fears.

Victoria VESNA + Jim GIMZEWSKI

Collaborators: Josh Nimoy, Pete Conolly and David Votava



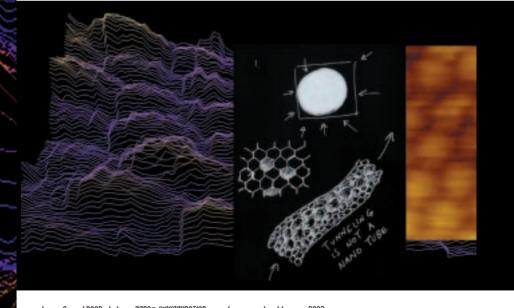
The project is an experiment with similarities to the quantum universe and the possibilities of the outcomes are numerous. In parallel, science fiction writers have been imagining the impact of working at a molecular level, from utopian to dystopian visions.

ZCRO-WAVCFUNCTION explores these issues by playing with scale, sound, sensors and architecture.

Victoria VESNA 2002

ZERO@WAVEFUNCTION: nano dreams + nightmares 2002





above: Crowd 2002 below: ZERO@ WAVEFUNCTION nano dreams and nightmares 2002

Curator s ACKNOWLEDGEMENTS:

I would like to thank all of my colleagues at the John Curtin Gallery for their support throughout the arduous development of BEAP: Professor Ted Snell, Patti Straker, Kate Hamersley, Suellyn Luckett, Michelle Siciliano and Nicole Reid. This exhibition could not have been realised without the dedication and tireless installation expertise of the John Curtin Gallery installation crew, and I take this opportunity to particularly thank Richie Kuhaupt, Philip Gamblen, Paul Caporn-Bennett, Bruce Slatter, Xavier Pardos and Adrian Reeve.

I am grateful for the advice and support from the Biennale Director, Paul Thomas, fellow curators Oron Catts and Pauline Illiliams and all of the actists in the exhibition

I would also like to acknowledge the support of the following people and organisations:

The Commonwealth Government through the Australia Council its arts funding and advisory body: Professor Jeffrey Shaw from ZKM, Karlsruhe: Gerhard Kimenkowski and staff from JumboVision International: Wayne Stanton from SHARP Corporation: Chad Brown, HTPC: Adam Arndell from Integrity Audio Visual: Jeffrey Teo from Optel AV Central: Martin Todd from Advanced Visual Design: Colin Griffiths: Ross Clendinning from the Art Gallery of NSW: John Barrett-Lennard and the Lawrence Wilson Art Gallery, Philip Burns and the Art Gallery of Western Australia: Domenico De Clario from Edith Cowan University: Melissa Lekias and the staff from Magenta, Milton Andrews from Square Peg Design + Illustration.

Chas MALCOLM

IMMERSION

List of MORKS.

3-D video: Roian McClave

David CARSON (collaborating with Brian McCLAVE + George MILLWARD)

Shylab 2002
3-D stereoscopic video installation sound design: George Millward

Donna COX

Converging Art and Science: A Collection of Collaborative Works by Donna Cox 2002

DVD video visualisations: Donna Cox, Bob Patterson and Stuart Levy - National Centre for Supercomputing Applications, University of Illinois at Urbana-Champaign simulations, data, and reference imagery: Lars Hernquist, Chris Mihos, UCSC: Frank Summers,

Princeton: Michael Norman, NCSA: Brent Tully, University of Hawan: David Malin, Anglo-Australian Observatory

Char DAVIES

Osmose 1995 immersive virtual environment

Eph m re 1998
Immersive virtual environment
custom VR software: John Harrison
computer graphics: Georges Mauro
sonic architecture/programming: Dorota Blazsczak
sound composition/programming: Rick Bidlack
exhibition manager for the artist: Colin Griffiths
assistant to the artist: Tanya Das Neves

Nael HELYER

Seed 2001

interactive sound sculpture installation

Richie KUHAUPT + Geoffrey DRAKE-BROCKMAN

Chromeskin 2001

interactive digital/sculpture installation. The artists would especially like to thank Jill Smith and Philio Dench at Headus Metamorohosis for the 3-D scanning/custom rendering software chrome plating: Premier Plating

Robert NIDEFFER

PRNXV 2001

software/website creepy-comics.com 2002 software/website (cross platform digital comic: work in progress)

Ken RINALDO

Autopoiesis 2000 artificial life robotic sculpture installation commissioned by the Kiasma Museum of Contemporary Art, Helsinki, Finland 2000

Lynne SANDERSON

Somnolent Fantasies - The Sleeper 2001 interactive digital installation sound design, code: Peter Sansom The artist wishes to acknowledge the assistance of the Centre for Sleep Research, University of South Australia

STELARC

The Third Hand 1980 prosthetic human-like manipulator based on a prototype by Prof. Ichiro Kato, Waseda University

assistance with construction-Imasen Denki, Nagoya

Exoskeleton 1999 performance video documentation from Cyborg Frictions, Dampfzentrale, Bern edited by Anet Nyffeler

robot construction: Tom Diekmann, Stefan Doeoner, Gwendolin Tauhe

technical assistant: Joy Wagner electronics and programming: Lars Vaupel manipulator construction: Jan Cummerow manipulator programming: Ulf Freyhoff project coordinated by Eva Diegritz, Kampnagel and Hamburg City.

The Extended Arm 2000

pneumatic II degrees-of-freedom manipulator completed for Mutalogues, AvignoNUMERIQUE construction: Jason Patterson pneumatics design: Stefan Doepner, Gwendolin Taube, Jan

electronics and programming: Lars Vaupel

Motion Prosthesis 2000

pneumatic upper-body actuator construction: Stefan Doepner, Gwendolin Taube, Jan Cummerow

electronics and programming: Lars Vaupel

Hexapod 2002

digital 3-D animation DVD (work in progress).

This project is in collaboration with the Performance Arts Digital Research Unit at the Nottingham Trent University and the Evolutionary and Adaptive Systems Group. School of Cognitive and Computing Sciences at the University of Sussex, funded by The Wellcome Trust and the AHRB, UK.

robot design: Dr Inman Harvey project team: Prof. Barry Smith, Dr. Inman Harvey, Dr. Sophia Lycouris

engineers: John Luxton, William Bagge 3-D modelling/animation: Steve Middleton

Victoria VESNA + Jim GIMZEWSKI

ZERO@ WAVEFUNCTIONS: nano dreams and nightmares 5005

interactive digital projection Josh Nimoy: software artist Pete Conolly: sensor artist Navid Untava: architect

Immersion BIOGRAPHIES:

David CARSON

Based in Fremantle, Western Australia

David Carson is a 3-D video artist and is currently coordinating the 3-D video installation *Shylab* in collaboration with Brian McClave (3-D video artist) and George Millward (atmospheric physicist and experimental electronic musician) both based in the UH. Their last collaborative project *Geo-derma* has been exhibited widely since its premiere during the Festival of Perth at the Perth Institute of Contemporary Arts in 1998, including the Museum of the Future in Loughborough, UH in 1998.

http://hosted.at.imago.com.au/geoderma/reviews.htm

Donna COX

Based in Urbana, Illinios, USA

Donna Cox is currently Assistant Director, Virtual Director Group, National Centre for Supercomputing Applications, and a full Professor in the School of Art + Design at the University of Illinois, Urbana-Champaign. Cox has exhibited computer images and animations in more than 100 invitational and juried exhibits in the last decade and her creative works have been exhibited at Digicom in Canada; Nicograph in Japan; L. Agrifoglio in Italy and Curigraphics in France. Cox was Associate Producer for Scientific Visualization and NCSA Art Director of the IMAX film Cosmic Voyage that was nominated in 1997 for an Academy Award in documentary short subject.

http://www.ncsa.uiuc.edu/~cox/

Char DAULES

Based in Montreal, Canada

Char Davies has achieved international recognition for her work with immersive virtual environments, including most recently, an Honorary Doctorate of Fine Arts from the University of Victoria, British Columbia in 2002. She is currently a Visiting Scholar at the University of California – Berkeley and is a PhD Fellow at CAHA. She has lectured extensively around the world about her work, most recently at Cambridge University.

following years as a painter and film-maker, Davies premiered the immersive environment *Osmose*, at the Musee of art contemporan de Montr al in 1995. She subsequently developed *Eph m re* which premiered at the National Gallery of Canada in 1998.

Davies cares for 400 acres of land in rural Quebec, the real source of inspiration for much of her work.

http://www.immersence.com

Geoffrey DRAKE-BROCKMAN

Based in Perth, Western Australia

Geoffrey Drake-Brockman was born in Woomera, South Australia in 1964. In 1985 he obtained a BSc in Computer Science from the University of Western Australia, and in 1994 an MA (Visual Arts) from the Curtin University School of Art. He has been exhibiting since 1986 with a major solo exhibition The Identity Apphance at Goddard de Fiddes in 1997. In 2001 he exhibited at Sculpture by the Sea in Sydney. He was awarded the Sir Charles Gardiner Annual Art Award in 1993, and the 1997 AllA Telstra AFR National Award for Excellence in Information Technology.

http://www.chromeskin.net.au

Jum GIMZENISKI

Based in Los Angeles, California, USA.

Jim Gimzewski is a Professor in the Dept. of Chemistry and Biochemistry at UCLA. Until February 2001, he was a group leader at the IBM Zurich Labs, where he was involved in Nanoscale science since 1983. He has pioneered research which allows the manipulation of single atoms and molecules using scanning tunnelling microscopes. Regarded as an international expert in the field of nanotechnology and with over 168 papers published Gimzewski has won numerous prizes including the prestigious feynman Prize for Nanotechnology in 1991 and the institute of Physics Duddell prize and medal for his work in Nanoscale science in 2001.

http://www.chem.ucla.edu/dept/faculty/gimzewski/

Drael HELYER

Based in Sydney, Australia

Nigel Helyer is an Australian Sculptor and Sound-Artist who received a BR Hom is in Sculpture from the Liverpool College of Art, UK in 1974, an MARCA in Covironmental Media from The Royal College of Art, London, UK in 1979 and his Doctorate from the University of Technology, Sydney in 1991.

Over the past decade his practice has undergone a transformation in which discreet conceptual and methodological practices have converged to form a pluridiscipline of a practice which synthesises, sculpture with architectural + environmental sites, which combines performed soundscapes (textual, musical or electronic) with public radio broadcast and other new-media formats.

http://www.sonicobjects.com

Richie KUHAUPT and Geoffrey DRAKE-BROCKMAN

Kuhaupt and Drake-Brockman have been collaborating artistically since 1999. Joint exhibitions include Geoffrey at The Verge, Perth 2001 and The National Sculpture Exhibition, at The National Gallery of Austraha, Canberra 2001. They received a Highly Commended award at the National Sculpture Prize 2001 and their proposal for *Clownhead* has been commissioned for Artrage 2002 in Perth. They are both based in Perth, Western Austraha.

htto://www.chromeskin.net.au

Richie KUHAUPT

Based in Perth. Western Australia

Richie Huhaupt was born in Perth in 1960. He studied at the Curtin University School of Art, graduating in 1995 with an MR (Visual Arts). Huhaupt has do six solo shows in Western Australia, and his works have been selected for numerous group exhibitions including Sculpture by the Sea, Sydney in 1999 and 2000. Shaky Ground, Perth Institute of Contemporary Art, 1999 and Added Dimension, John Curtin Gallery, Perth, 2000. Huhaupt has received a number of awards including the Sydney Water Sculpture Prize in 2000, the City of Joondalup Invitation Art Award in 2000, and the Waverly Acquisitive Award, Sculpture by the Sea in 1999.

http://chromeskin.net.au

Robert DIDEFFER

Based in Los Angeles, California, USA.

Robert Nideffer researches, teaches, and publishes in the areas of virtual environments and behaviour, interface theory and design, technology and culture, and contemporary social theory. He holds an MFA in Computer Arts, and a Ph.D. in Sociology, and is an Assistant Professor in Studio Art and Information and Computer Science at UC Irvine, where he also serves as an Associate Director of the Centre for Virtual Reality.

He has participated in a number of national and international online and offline exhibitions, speaking engagements and panels for a variety of professional conferences. Currently he is hard at play initiating an Interdisciplinary Gaming Studies Program (1635).

http://proxy.arts.uci.edu/~nideffer

Ken RINALDO

Based in Columbus, Ohio, USA.

Hen Amaldo currently teaches interactive robotic sculpture, digital imaging, multimedia and Directs the Art and Technology program in the Department of Art at The Ohio State University in Columbus, Ohio. He completed a Bachelor of Art in Communications in 1984 and a Masters of Fine Arts in Conceptual and Information Arts in 1996.

Rinaldo is an artist and theorist who creates interactive multimedia installations that blur the boundaries between the organic and morganic. He has been working at the intersection of art and biology for over two decades working in the categories of interactive robotics, biological art, artificial life, interspecies communication, rapid prototyping and digital imaging.

http://www.accad.ohio-state.edu/~rinaldo

Lynne SANDERSON

Based in Adelaide, South Australia.

Lynne Sanderson and Peter Sansom have collaborated on numerous projects in recent years through their company SustEnancE Productions. *Reed* and *Primal Bug* are two digital animation projects they have developed that have been widely exhibited including MTV Australia and as part of An Eccentric Orbit that opened at the Museum of Modern Art, NVC in 1994. Individually, Sanderson has also exhibited her work in clubs and theatre and Sansom has a prolific career spanning many years in the production of live and recorded music.

http://sustenance.va.com.au

STELARC

Based in Melbourne, Australia.

Stelarc has used medical instruments, prosthetics, robotics, Virtual Reality systems and the Internet to explore alternate, intimate and involuntary interfaces with the body. He has performed with a *Intro Hand*, a *Virtual Arm*, a *Stomach Sculpture and *Exoskeleton*, a 6-Legged walking robot. He is presently attempting to surgically construct an *Extra *Car*. His *Prosthetic Head* project involves an avatar which speaks to the person who interrogates it — an embodied conversational agent. In 1991 he was appointed Honorary Professor of Art and Robotics at Carnegie Mellon University. He is *Principal Research* Unit at The *Dottingham* Trent University. Currently he is artist-in-residence in the *Paculty of *Rrt and *Design*, Monash University*, Cauffield. His art is represented by the Sherman Galleries in Sydney.

http://www.stelarc.va.com.au

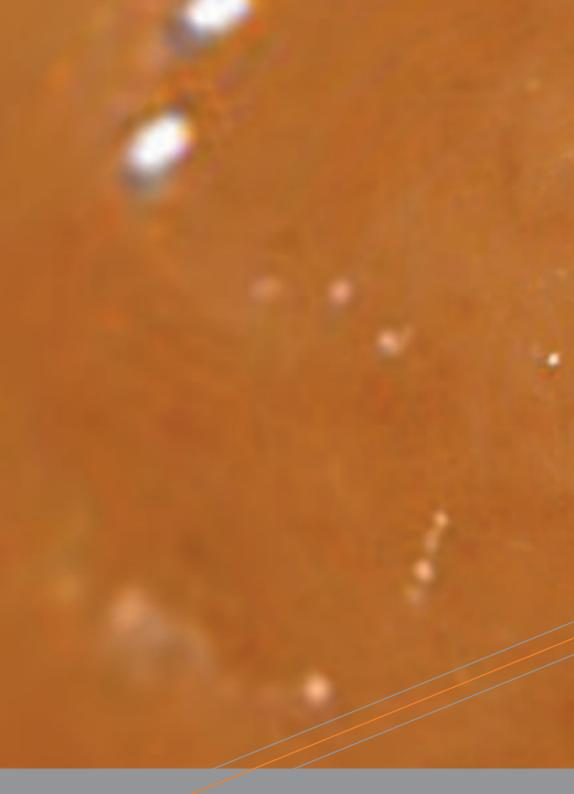
Victoria VESNA

Based in Los Angeles, Califorina, USA

Victoria Vesna is an artist, Professor and Chair of the Department of Design/Media Arts at the UCLA School of the Arts.

Vesna swork can be defined as experimental research that creatively connects networked environments to physical public spaces. She explores how communication technologies effect collective behaviour, and shift perceptions of identity in relation to scientific innovation. Vesna has initiated and produced a number of projects that address issues of art, science and technology such as the special issue of Artificial Intelligence + Society Database Besthetics: Issues of Organization and Category in Art and the CD-ROM Life in the Universe with Steven Hawking (a UCSB/MetaTools co-production).

http://vv.arts.ucla.edu





> THE TISSUE CULTURE & ART PROJECT
>PIG WINGS

>ADAM ZARETSKY

>AMY YOUNGS >REARMING THE SPINELESS OPUNTIA

> >MARTA DE MENEZES > PROTEIC PORTRAIT NUCLEART

> > >HEDKIKR >INTERXECTION


>ANDRÉ BRODYK >DNART

BIOFEEL





SCPFFN



Statement



SymbioticA was established in April 2000 with one of its main premises being that it would act as a porous membrane in which art and bio-medical sciences technologies could mingle. This is an artist-run laboratory within a biological science department. Artists are encouraged to employ biological techniques as part of their practice.

The opening of new possibilities and alternative futures

is at the core of the works presented in BioFeel. These are not merely representations about concepts. Rather they

The use of biological technologies is admittedly a contentious issue. These technologies are becoming a major part of our lives, and predictions claim that this will have a profound effect on our relationships with all living systems. The application of knowledge, acquired thorough directed research in life sciences, seems to be driven by forces that are interested in short term gains for the few, often neglecting long term risks. The utilisation of knowledge gained as part of both basic and profit driven research into living systems seems even more alarming in the light of the war clouds hovering above. In addition to the obvious threat of biological warfare, the apparent decline in compassion to the Other makes our times perilous to make decisions about the manipulation and use of living systems. These decisions will determine the kinds of relationships we will form with the living world around us, be it a product of evolution or of human intervention.

Developments in technology are actualised possibilities, not necessarily the only ways knowledge can be utilised. As biological research departments in universities are encouraged by governments to partner with 'industry' and 'defence', the need for research into non-utilitarian purposes become urgent. The exploration of contestable possibilities is important to the understanding of the ways technology may develop. By fostering artistic critical engagements with biological research. SymbioticA provides a greenhouse for developing alternatives to the commercial mainstream. The art here goes beyond the fantasy of the surrealist project. The artists are dealing with the actual wet palette of possibilities of life manipulation offered by biotechnology.

The aesthetically driven and confronting treatment of these tools by the artists creates an uneasy feeling about the level of manipulation of fellow living beings humans have reached. This uneasiness seems to stem from a cultural and ethical ambiguity in regard to human engagement with life's processes. Our values and belief systems seem to be ill-prepared to deal with the consequences of applied knowledge in the life sciences.

The human-centric perception that guided our conduct towards other living beings since we started farming, did not diminish even after our origins were revealed as yet another branch of the evolutionary tree. The field of ethics still seems to be almost absolutely denominated by human-centric discourse, and things are not different in the relatively new area of bioethics. This selfobsessive trait might not be very useful as species barriers collapse and as new living entities appear. The level of manipulation of living systems that biotechnology is starting to provide is unprecedented in evolutionary terms. The ways in which humans choose to exercise their technologies on the world around them reflects on the ways they will use it on each other.

All work presented here deals in one way or another with the relationships we form with manipulated living systems. The resolution shifts from the protein through the chromosome, the cell and the tissue, to the whole organism. The accompanying symposium, The Aesthetics of Care?, will focus on these issues from academic, legal. ethical and artistic perspectives. It will provide a forum for deliberating on the artistic, social and scientific implications of the use of biological/medical technologies for artistic purposes. It will probe current models of practices and explore new roles and skills artists may acquire as they venture into this new realm of operation. This Symposium will deal with the relationships artists and audience form with works of art that consist of living biological systems.

The Art and Science Collaborative Research Laboratory
School of Anatomy and Human Biology
University of Western Australia

By Stuart Bunt and Oron Catts, founders and directors of SymbioticA

SymbioticA

http://www.symbiotica.uwa.edu.au



SymbioticA is a research laboratory dedicated to the exploration of scientific knowledge in general, and biological technologies in particular, from an artistic and humanistic perspective. It is located in The School of Anatomy & Human Biology at The University of Western Australia. SymbioticA is the first research laboratory of its kind, in that it enables artists to engage in wet biology practices in a biological science department. Developments in science and technology, in particular in the life sciences, are having a profound effect on society, its values, belief systems and treatment of individuals, groups and the environment. The interaction of art, science, industry and society is recognized internationally as an essential avenue for innovation and invention, and as a way to explore, envision and critique possible futures. Science and Art both attempt to explain the world around us in ways that are profoundly different but which can be complementary to each other.

Artists can act as important catalysts for creative and innovative processes and outcomes. They can also critically examine the various assumptions, and sometimes self delusions, built in to the 'scientific method'. There is a need for artists and other professionals in the humanities to actively participate in research into possible and contestable futures arising from these developments. While nonscientifically trained artists may have a limited ability to analyse the detailed veracity of scientific work, "outsiders" working in a different mental framework can bring both insights and distractions into the debates about the mechanisms, ethics and philosophy behind scientific work. This can only be effective if those same artists engage actively in the science and the debate so that they have enough understanding of the process and work to engage meaningfully with it.

SymbioticA sets out to provide a situation where this can happen, an opportunity in which interdisciplinary research and other knowledge and concept generating activities can take place. It provides an opportunity for researchers to pursue curiosity-based explorations free of the demands and constraints associated with the current culture of scientific

research. SymbioticA also offers a new means of artistic inquiry, one in which artists actively use the tools and technologies of science, not just to comment about them, but also to explore their possibilities.

SymbioticA welcomes undergraduate and postgraduate students from all disciplines. artists and scholars to work interdisciplinary research teams exploring new directions for new technologies and the effects on society that they might have. It enables artists to access and explore a wide range of scientific materials and processes. SymbioticA is designed as an evolving place of artistic investigation that is accessible to people throughout Western Australia and beyond. SymbioticA aims to become a resource centre of investigation and research in the field of art and (mainly biological) science collaborations. It is a base for both short and long-term residencies. The first undergraduate course run by SymbioticA has been a very challenging and rewarding experience to all involved. Adam Zaretsky was the main driving force behind this course, drawing on his experiences teaching art and biology at Steven Wilson's Conceptual Information Arts Department at the San-Francisco State University. SymbioticA's Vivoarts course included lab visits and practices, field days to the zoo and breading farms, and many ethical discussions. Documentation of work produced in this course will be presented as part of Biofeel.

SymbioticA's Position in The University of Western Australia.

The School of Anatomy and Human Biology is quite unique in the scope and variety of the research interests of its staff. The department has a long tradition of working with artists. The departmental corridors are

lined with art works. Hans Arkveld, a sculptor and painter, has been working with the department for the last three decades, other artists have come and gone on an ad hoc basis, but although many observed and gained inspiration there, none actually used the laboratories to produce their art work.

SymbioticA is now a research lab like any other in the department, or is it? The tension of the ambiguous position of SymbioticA in relation to the academic disciplines is generating collaborations that have no other place to evolve. With SymbioticA, artists can now work in the different laboratories in the department, such as the molecular biology. tissue culture. neuroscience, biomechanics laboratories and a biological imaging facility (IAAF). Artists will also have access to CTEC- the state of the art training facility for surgeons. including The Hill International Surgical & Medical Workshops, and a VR haptics room.

SymbioticA is a non-for profit organization, and as such, it is free to explore different modes of operation. However in order to survive in the harsh reality of the market economy environment it operates in, while maintaining its integrity and artistic freedom, it has to adapt some of the prevailing rhetoric and practices. This in spite of maintaining a critical outlook and insisting on a model of cooperation and collaboration rather than one of competition.

The West Australian Lotteries Commission and The University of Western Australia (UWA) jointly funded the set up for SymbioticA. SymbioticA provides a unique facility for Western Australia and enhances Western Australia's international positioning as a place that fosters innovations.

SymbioticA Research Group

Guy Ben-Ary Phil Gamblen Dr. Stuart Bunt lan Sweetman Oron Catts lonat Zurr Gil Weinberg and Matt Richards in collaboration with Steve M Potter, Tom DeMarse and Alexander Shkolnik

The current status of the research into

Meart – the semi living artist

(AKA Fish & Chips) – Stage 2.

SymbioticA Research Group in collaboration with Steve

M Potter. Tom DeMarse and Alexander Shkolnik.

Meart is a bio-cybernetic research & development project exploring aspects of creativity and artistry in the age of new biological technologies. Meart is assembled from: Neurons from embryonic rat cortex – 'Wetware' – grown over Multi Electrode Array (MEA)', 'Software' – that interfaces between the wetware and the 'Hardware' – the robotic (drawing) arm. In this paper we will discuss our goals, vision and the current state of research (Stage 2) into the development of a 'semiliving artistic entity'.

The first public outcome of the project (Fish & Chips – Stage 1) was presented in the Ars Electronica Festival, *Takeover*, 2001². In this case we used the real time electrical activity of fish neurons (some cultured over silicon and pyrex chips) to control a robotic arm that produced 'visual art' and a

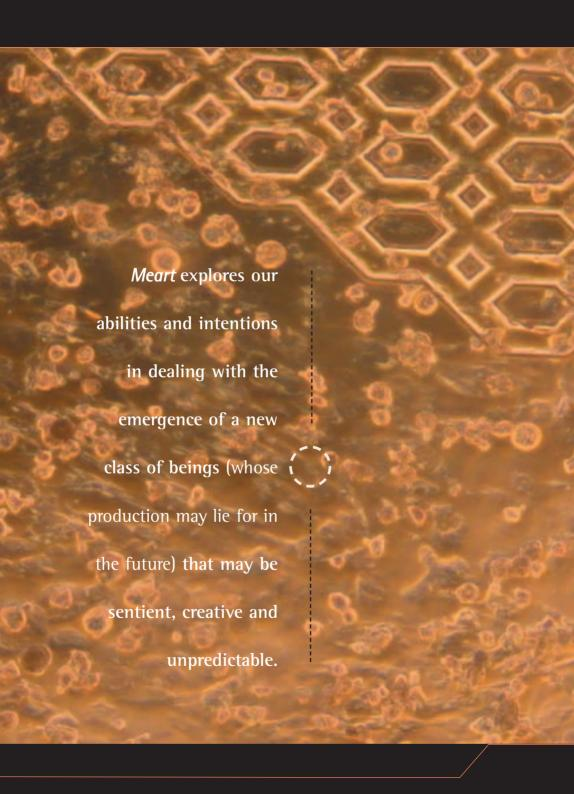
MEART - the semi living artist (AKA Fish & Chips) Stage 2.

http://www.fishandchips.uwa.edu.au

sound piece. We closed the feedback loop by determining the frequency of stimulation of the neurons according to the music that was generated on the fly. The installation featured a laboratory/studio set-up, prototypes and documentation of the project, and was an example of the research being conducted in SymbioticA.


In *BioFeel* we will present the outcomes of the second stage of the project. We decided to change its name as we will not be using fish neurons and silicon chips rather neurons from embryonic rat cortex grown over a Multi Electrode Array (MEA). In this stage we are collaborating with Dr. Steve M Potter, a neuroscientist from the Laboratory for Neuroengineering, Georgia Institute of Technology. Steve and his group are developing a new paradigm for neurobiology research, that will bring together top-down











(cognitive, behavioral, ethological) and bottom-up (cellular, molecular) approaches to studying the brain. He is applying different technologies


Meart takes the basic components of the brain (isolated neurons) attaches them to a mechanical body through the mediation of a digital processing engine to attempt and create an entity that will seemingly evolve, learn and become conditioned to express its growth experiences through 'art activity'. to study dissociated cultures of hundreds or thousands of mammalian neurons. Furthermore he is developing real-time feedback system for 2-way communication between a computer and a cultured neural network. In this installation we will record the electric signals from a culture that will be set up for Meart, in Steve's lab. The data received from the neural activity will be processed both in Atlanta & Perth to control in real time the robotic (drawing) arm. We will close the feedback loop by stimulating the neurons (64 electrodes) when various events in the gallery space occur. As no one has ever done this before, we will treat this installation as an experiment - scientific as well as artistic. We will be interested to see if any emergent or 'creative' behavior occurs, or trace any change in the pattern of behavior of the neurons that occurs as a result of the stimulations.

Meart explores our abilities and intentions in dealing with the emergence of a new class of beings (whose production may lie far in the future) that may be sentient, creative and unpredictable. It is grown/constructed to evolve and create visual artistic outcome and by that means, to explore the notions of creativity and the nature of art. This hybrid is set to perform an open task, reveal its inner workings as drawings. The assimilation of 'wetware (neurons) / software (digital components) / hardware (robotic arm)', is intended to literally deconstruct creativity into its basic elements while stimulating and manipulating it through the different stages in order to observe and explore what and how the 'artist' will react and what it will do. Meart takes the basic

react and what it will do. *Meart* takes the basic components of the brain (isolated neurons) attaches them to a mechanical body







"... the MEA system (electro-physiological system) will record the electrical activity generated by the developing neuron and send sets of data indicating the locations of neuron activity over the MEA to the robotic arm. This will be converted into movement of the arm towards the corresponding areas of the canvas or the choice of how many and which out of the 3 pens will draw in a certain point of time."

through the mediation of a digital processing engine to attempt and create an entity that will seemingly evolve, learn and become conditioned to express its growth experiences through 'art activity'. The combined elements of unpredictability and 'temperament' with the ability to learn and adapt, create an artistic entity that is both dependent, and independent, from its creator and its creator's intentions

Meart (AKA Fish & Chips) in BioFeel

What are we going to do?

A series of experiments will be performed in order to explore the relationships between the input/stimulation to the neuronal culture and the output/drawings.

For example, a web cam (set up in the gallery space) will capture portraits of some of the viewers within the gallery space. This image will be then converted into a 64 pixels image. This pixel structure will correspond to the 64 electrode array on which the neurons are growing. This pixel map will be used to stimulate the neurons. Each turned on pixel will initiate a stimulation of the corresponding electrode of the multi electrode array. The initiation of this process will be the beginning of the drawing. The stimulation will be constant per one drawing session and will be sent to the cultures in a predefined iteration.

Then the MEA system (electro-physiological system) will record the electrical activity generated by the developing neuron and send sets of data indicating the locations of neuron activity over the MEA to the robotic arm. This will be converted into movement of the arm towards the corresponding areas of the canvas or the choice of how many and which out of the 3 pens will draw in a certain point of time.

Multi Electrode Array and the feedback mechanism:

The Potter lab at Georgia Tech³ is developing tools to study learning, memory, and information processing in networks of cultured brain cells. These are obtained from the cortex of embryonic rats, and grown for months in Petri dishes that have a multielectrode array (MEA) of 64 microelectrodes embedded in them (Made by Multi-channel Systems). Through these electrodes, they can send sensory inputs (electrical stimuli) and read out responses (action potentials) to and from the cultured neural networks. The neural signals are used to control an artificial body, whether simulated on the computer or built of mechanical actuators such as the robotic drawing arm of Meart. Sense data from the body's sensors are used to trigger stimulation of the network, via the electrodes. By closing the loop, from neural activity, to behavior, to sensing, to stimulation, it is hoped that it will learn something about itself and its environment. The fact that the cultured networks are growing flat on a glass substrate allows them to be observed in minute detail. The goals are both to learn more about how brains work, and to apply what is learned to designing fundamentally different types of artificial computing systems.

Data Processing

Discretely sampled information of the action potentials exhibited by the cultured neurons will be sent via direct TCP/IP link to the control interface of the drawing arm (an IBM clone PC). From this data a vector will be calculated that represents the relationship between the current position of the drawing arm and the position on the culture plate of the highest neural activity.


This vector will then he used to move the arm (via a parallel port interface controlling 16 pneumatic valves). Information on the movement of the arm (or any other visual environmental phenomenon) will be produced by recording a digital video frame on the host computer. The frame (a 320 by 240 32 bit JPEG image) will be reduced to an 8 by 8, 8 bit array which will be sent using a direct TCP/IP link to the laboratory at Georgia Tech and used to stimulate the cultured neurons. This mechanism differs greatly from that used in Fish and Chips phase 1 where multiple extra-cellular actions potentials were recorded with one electrode and this was continuously sampled at 44khz. The resulting sampled data was transferred into the frequency domain using the standard Fast Fourier Transform (FFT). The relative power of a number of frequency bands was then measured and, if higher than a predetermined threshold, were used to generate control signals to the arm interface.

Output module (Robotic Arm):

The robotic drawing device receives the processed data from the computer software and translates it into movement. The software processes the input data and controls an array of valves in a binary way signaling them to open or close. These valves allow compressed air to flow into the artificial muscles, which are pneumatic. As the muscles are inflated they contract with sufficient force to move three pens across

the surface of a paper. The muscles are made out of two major components – an internal air bladder which causes contractions in an outer casing.

By creating a temporal 'artist' that will perform art-producing activities *Meart* explores questions concerning art and creativity, and the relationships we will form with constructed entities that express



creative and intuitive qualities. It sets out to explore these themes while referring to the ever-increasing pace of the evolution of biological technologies. How are we going to interact with such cybernetic entities considering the fact that their emergent behavior may be creative and unpredictable? How will society treat notions of artistry and creativity produced by semi-living entities?

Notes

- A substrate fitted with an array of 8x8 electrodes on which neurons are cultured. The multielectrode arrays are transparent, therefore the neuronal morphology can be observed. The dish is connected to amplifiers and a computer that allows continuous stimulation of and recording from neurons lying on or near electrodes.
- 2. For more information about Takeover see http://www.aec.at/takeover
- 3. http://www.neuro.gatech.edu/potter.php
- DeMarse et al., 2001

The Tissue Culture & Art Project Oron Catts, lonat Zurr and Guy Ben Ary

WORRY DOLLS

http://www.tca.uwa.edu.au



In collaboration with SymbioticA (The Art and Science Collaborative Research Lab) at the School of Anatomy and Human Biology, University of Western Australia, and The Tissue Engineering and Organ Fabrication Laboratory, Massachusetts General Hospital/Harvard Medical School.

The Tissue Culture and Art Project (initiated in 1996), is an on-going artistic research and development project into the use of tissue culture and tissue engineering as a medium for artistic expression.

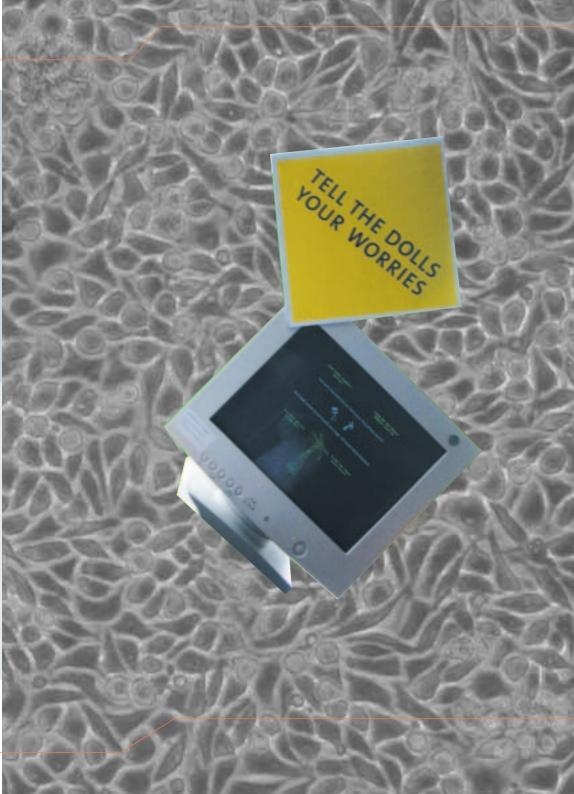
The Tissue Culture & Art project (TC&A) utilizes biologically related technologies (mainly tissue culture and tissue engineering) as a new form for artistic expression to focus attention and challenge perceptions regarding the fact that these technologies exist, are being utilized, and will have a major effect on the future.

What is Tissue Engineering:

Tissue engineering is the creation (fabrication) of human made tissues or organs, known as neo-organs (i). It is about producing body spare parts. Tissue engineering usually involves the construction of artificial degradable biopolymer scaffolding in the desired shape, which is then seeded with the appropriate cells and immersed in a solution rich with nutrients and growth factors in conditions that try to emulate the body (37°C, 5% CO2). The system that provides these conditions is referred to as a bioreactor. With the advances in stem (embryonic) cell technology, it is in essence an artificial womb, which is being used to grow us new organs/extensions/additions.

Tissue engineering can offer an option of producing what we refer to as Semi-Living Objects. A tissue is a collection of cells of an individual organism that specialize in performing a specific task. When we combine this specialty with other tissue (not necessarily from the same organism) and artificially constructed support mechanisms, we will be able to 'grow' task specific or general use tools. The TC&A Project is interested in using tissue engineering and artificial wombs to grow sculptures.

These sculptures are still in the realm of a symbolic gesture representing a new class of object/being. These objects are partly artificially constructed and partly grown/born. They





Doll A = stands for the worry from Absolute truths, and of the people who think they hold them.

Doll B = represents the worry of Biotechnology, and the forces that drive it. (see doll C)

Doll C = stands for Capitalism, Corporations

 $Doll\ D = stands\ for\ Demagogy,\ and\ possible\ Destruction.$

Doll E = stands for Eugenics and the people who think that they are superior enough to practice it.

Doll F = is the fear of Fear itself.

G= is not a doll as the Genes are present in all semi-living dolls.

Doll H = symbolizes our fear of Hope




Doll C

consist of both synthetic materials and living biological matter from complex organisms. These entities (sculptures) blur the boundaries between what is born/manufactured, animate/inanimate and further challenge our perceptions and our relations toward our bodies and constructed environment.

The concept of using Semi-Living Objects can be seen as a way to minimize the risks associated with new technologies as well as a way to eliminate some of the problems regarding the existing technologies and culture of consumerism. Changing the culture of production from manufacturing to growing could reduce the environmental problems associated with the process of manufacturing. The relationships that consumers will form with these semi-living objects will be different from the relationships they have with inanimate objects. Tissue engineering offers a possibility to change our own design as well as create a new breed of 'things': Presently, scientists are trying to mimic nature. However, how will we look when we decide to improve nature? Are we going to see fashion driven neo-organs? Are we going to completely objectify living matter?

We feel that not enough attention is directed at proposing, examining and questioning the possible futures where this new technology can take us.

Doll D







Doll F

The Worry Dolls:

We chose to grow modern versions of the legendary Guatemalan Worry Dolls in the artificial womb.

"The Guatemalan Indians teach their children an old story. When you have worries you tell them to your dolls. At bedtime children are told to take one doll from the box for each worry & share their worry with that doll. Overnight, the doll will solve their worries. Remember, since there are only six dolls per box, you are only allowed six worries per day." (2)

We decided to give birth to seven dolls, as we are not kids anymore. We may not be allowed to have more than six worries but we surely have. The genderless child like dolls represent the current stage of cultural limbo: a stage, that is characterized by child like innocence, and a mixture of wonder and fear when we create the new sex – hence, a new era. We gave them alphabetical names as we think that we can find a worry for each letter of the language that made us what we are now. While working on the Tissue Culture & Art Project, people expressed to us their anxieties. These dolls represent some of them. You are welcome to find new worries and new names... You will be able to whisper your worries (not just in terms of biotechnology) to these dolls and hope that they will take these worries away.



Doll H



Doll A = stands for the worry from Absolute truths, and of the people who think they hold them.

Doll B = represents the worry of
Biotechnology, and the forces
that drive it (see doll C)

Doll C = stands for Capitalism,
Corporations

Doll D = stands for Demagogy, and possible Destruction.

Doll E = stands for Eugenics and the people who think that they are superior enough to practice it.

Doll F = is the fear of Fear itself.

G= is not a doll as the Genes are present in all semi-living dolls.

Doll H = symbolizes our fear of Hope...

Our worry dolls were hand crafted out of degradable polymers (PGA and P4HB) and surgical sutures. The dolls were sterilized and seeded with endothelial, muscle, and osteoblasts cells (skin, muscle and bone

tissue) that are grown over/into the polymers. The polymers degrade as the tissue grows. As a result the dolls become partially alive!

Will they take our worries away?

The process, in which the natural (tissue) takes over the constructed (polymers), is not a "precise" one. New shapes and forms are created in each instance, depending on many variants such as the type of cells, the rhythm of the polymer degradation and the environment inside the artificial womb (bioreactor). It means that each doll transformation cannot be fully predicted and it is unique to itself. We are still in the realm of a dialogue with nature rather than a complete control over it. Our dolls are not clones but rather unique.


Notes:

- 1. Tissue Engineering: The Challenges Ahead, by Robert S. Langer and Joseph P. Vacanti, Scientific American, April 1999, pp. 62–65.
- Taken from the written note attached to the Worry Doll package.

 Worry Dolls were purchased from a comic shop

in Boston, USA.





Oron Catts, Ionat Zurr and Guy Ben Ary

PIG WINGS

This project was developed as part of our residency at the Tissue Engineering and Organ Fabrication Laboratory, Massachusetts General Hospital, Harvard Medical School USA, and further developed in SymbioticA – The Art & Science Collaborative Research Laboratory, School of Anatomy & Human Biology, University of Western Australia.

Advances in bio-medical technologies such as tissue engineering, xenotransplantation, and genomics promise to render the living body as a malleable mass. The rhetoric used by private and public developers as well as the media have created public anticipation for less than realistic outcomes. The full effects of these powerful technologies on the body and society have, in most cases, only superficially discussed. Deciphering the human genetic code, and the creation of genetically modified pigs for the purpose of transplanting their organs into humans (xenotransplantation) opens up a space for the creation of ambiguous chimeras. The Pig Wings project was set to explore this space. Winged bodies (both animal and human) have been used in most cultures and throughout history. Usually, the kind of wings represented the creature (chimeras) as either good/angelic (bird-wing) or evil/satanic (bat-wing). There is vet another solution to flight in vertebrates which seems to be mostly free of cultural values - that of the Pterosaurs. We have used tissue engineering and stem cell technologies in order to grow pig bone tissue in the shape of these three sets of wings. The Pig Wings installation presents the first ever wing shaped objects grown using living pig tissue, alongside the environment in which such endeavour can take place. We will attempt to present living tissue engineered pig wings that will be animated using living muscles. This absurd work presents some serious ethical questions regarding a near future where semi-living objects (objects which are partly alive and partly constructed) exists and animal organs will be transplanted into humans. What kind of relationships will we form with such objects? How are we going to treat animals with human DNA? How will we treat humans with animal parts? What will happen when these technologies are used for purposes other then strictly saving life?





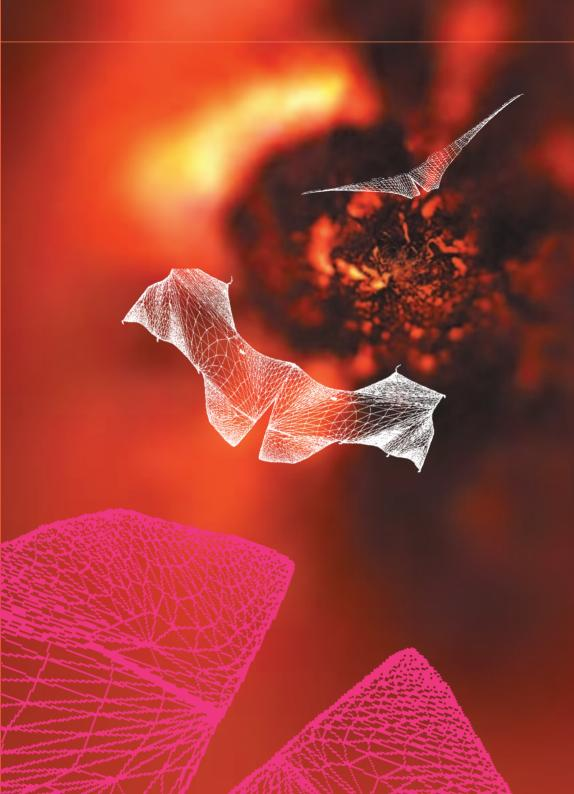
It was her 16th birthday and she knew that from today she would finally be able to get a legal implant (most of her friends had one already). She had been planning that for a while. A Few months ago she went to the Implants Farm and checked the catalogue and the displays. She knew immediately what she wanted: a pair of decorative wings. Just like those of hamster-bat she got for Christmas when she was ten. The farm's practitioner took a biopsy from her inner-thigh and then showed the scaffold design. "Would I fly?" she asked. He laughed, "Ho no, that will require a complete redesign of your body and even then you will only be able to glide. These wings are designed to go with the current fashion of backless dresses." "What about these feathered wings?" she inquired. "I don't think your parents have the budget" he replied " and, beside, they will not grow with you, they are for adults only." It was a regular procedure and the risk of contamination was reduced to less than 3%. The farmer took her behind the office, to the implants growth factory. She looked through the glass window to the sterile farm, where pigs with different body parts seamlessly attached to them lay in pools of clear liquids. He showed her to "her pig". She immediately liked "her pig". It was smooth and its skin colour was just like hers. The farmer explained that the pig carried human genes to increase human-pig compatibility. She trusted the pig to carry and grow her wings till they would be

grafted back to her

(A story of an upper class girl, 2028).

The Aesthetics of Parts
By Ionat Zurr & Oron Catts











Deleuze and Guattari metaphor of 'becoming animal' till there is no longer man or animal' is becoming real with the advance in xenotransplantation, genetics, tissue technologies and stem cells research. Artists dealing with hands on wet biology art practice are exploring the tangibility of such abstraction. As artists working for the last six years with living tissues, we have come to realize the reality of a fragmented body and 'self'. We have grown and sustained alive for long periods (up to six months) communities of cells independently from their original host. We have grown them externally to a body as part of our ongoing research into growing semi-living sculptures . The above biological technologies open up an array of body treatment, enhancement and modification. It



suggests contestable futures of cross-species and mergers that will profoundly question current held moral and belief systems. Organ transplantation is now a common procedure practiced in the biomedical field. Organs are being harvested from either living or dead donors in order to extend lives. This practice of 'extended bodies', like any other practice, operates within the socio-economic fabric, enabling the well off to receive more and better-conditioned organs, such as young healthy livers for affluent alcoholics. Organ trade and organ theft are widely practiced around the world. Organs become commodities that can extend life as well as be used for body enhancement and modifications. The first case of a hand transplant demonstrated the use of organ transplant techniques for proposes beyond strictly saving life. The media reported that the recipient requested that the 'new' hand be removed from him as 'He said it was like a dead man's hand with no feeling in it'





and 'he felt "mentally detached" from it, focused attention to the complex relations between the self and the introduced extension. Different aspects of art expression have been dealing with the mix/fusion of identities, genders and classes between the "selves" of the donor's organ and its recipient: A murderer's heart implanted in its victim's body and so forth. One human is becoming a hybrid of two humans. The shortage in human organs has encouraged a research into xenotransplantation. Xenotransplantation is the transplantation of cells, tissues or organs from non-humans. This procedure crosses a species barrier that has evolved over millions of years. Furthermore, the procedure involves genetic manipulation and insertion of human genes into the animal (mainly pig) genome

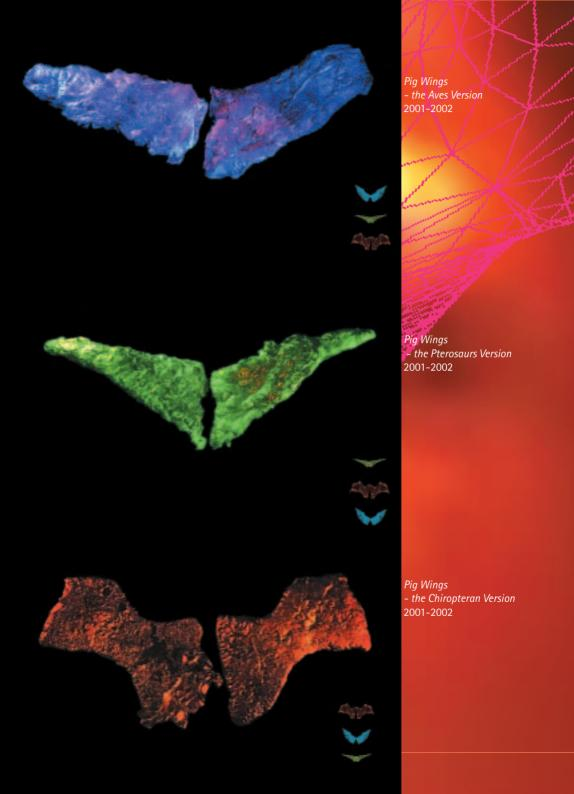


for better compatibility. The human-animal cross, from a biomedical perspective, presents new procedures and new risks that can only be assessed in a perspective of a time scale of more than one-generation. 'Tricking' the evolutionary mechanism by surgical and chemical means to suppress the immune system in the organ recipient and introducing pathogens and viruses from another species may result in unrecognized and new virus infections and other clinical syndromes. Also, the cross infections among humans (and their offspring) is unknown. Bach (1998) in his call for a moratorium on all human xenotransplantations, titles his commentary as "individual benefit versus collective risk". Nevertheless, insertion of pig cells into humans is being done, such as insertion of pig's Porcine cells into brains of patients with neurological diseases. The human-animal physical cross is still facing biological and ethical hurdles. Though its potential in terms of 'the becoming animal' offers









a new dimension; a physical human-animal hybrid. Tissue engineering technologies have been offered as another solution to deal with the shortage in body parts. Tissue engineering is a technique that offers the construction and growths of an organ invitro (outside of the body) using the patient's own cells, and the implementation of the organ back to the recipient. It is intriguing that the image of the subject/object who brought tissue engineering into the public psyche was the mouse with the ear on its back. A nude mouse (a mouse with suppressed immune system) was used as a bioreactor, hence as a 'vessel' for the growth of an organ. The scaffold of the ear was constructed out of special biodegradable polymers and seeded. in vitro, with cartilage and skin cells from the earless patient. As the cells grew over/into the scaffold it degraded. In an early stage during this process the construct was attached to the mouse, which acted as a nutrient supplier and temperature regulator. The walking sniffing chimera 'scarred' each human who were exposed to it. One may suggest, that it has become one of the most important icons of the late 20th century. A living icon of our unlimited sculpting and designing abilities to create the creatures/monsters of our imaginations and the possibility to sculpt and design ourselves in these shapes. Stem cells are the current 'holy grail' in the biomedical field. Embryonic stem cells are cells before differentiation. Hence, these cells have the ability to divide to any type of tissue, when they are given the right conditions and appropriate growth factors. The general idea behind this promise is the ability to clone an identical twin with identical DNA. This twin should not necessarily develop into a whole human being. It can become A 'Bag of organs' with no central nervous system that will be there in case you need or desire an organ. "My twin is a liver" can become not only a figure of speech. The combination of stem cells and tissue engineering technologies can be appropriated not only for saving/extending life and/or the growth and construction of organs in the 'original design'. These technologies open up a gate to the treatment of a living body as a malleable entity. One will be able to attach a tail, a horn or any fashion driven shape of tissue to 'its' own limited and less than perfect body. In the socio-economic climate in which these technologies operate, we can speculate on the large divide between the well off and the less advantaged, as well as between the human species and the rest of the animal kingdom. We can also speak about the playfulness and decision making based purely on aesthetics and/or fashion driven taste. As all of these technologies will become more available in different forms and different prices, the idea of Organ Farms (for replacement, modification and enhancement) might become a reality. Body parts made out of different animals tissues might become objects of desire. The traditional view of a body as one autonomous unchangeable self will go through a radical change. Body parts are designed, exchanged, replaced and sustained in a semi-living state as part of the environment. Animals are being used as a bioreactor for the growth of other parts. Naturally, as we suffer from speciesm, nonhumans animals such as pigs will become the "vessels" for the growth of ears, noses and other body decorations. Stem cells technologies for the rich, pig farms for the poor and the adventurous. Actualizing Deleuze and Guattari's 'becoming an animal' to physical actuality will severely challenge current belief systems, which are unable to account for developments in biological technologies. Are you willing to take this day trip to the farm?

Adam Zaretsky in collaboration with the Tissue Culture & Art Project

Between 1999-2001, Adam Zaretsky was exploring the effects of music on bacterial fermentation as an Artist and Research Affiliate in Arnold Demain's Laboratory for Microbiology and Industrial Fermentation at Massachusetts Institute of Technology. During that time, Oron Catts and Ionat Zurr were also in Boston. They were in the process of growing their Pig Wings as as Research Fellows in Dr. Vacanti's Tissue Engineering and Organ Fabrication Laboratory at Massachusetts General Hospital's Harvard Medical School. That we were in the same town living with similar dav-to-dav tactics was pure happenstance. As some of the few artists who use biological laboratories as their studios, we decided to collaborate by playing Pig Music to Pig Wings.

To this end, we downloaded all the pig related MP3s from the soon to be illegal Napster. By typing in PIG as the keyword, our search

DYNAMIC SEEDING MUSICAL BIOREACTOR

http://www.emutagen.com

revealed a cross section of the etymological nuance symbolically connected to this family of animal. A few examples: War Pigs by Black Sabbath, Fascist Pig by Suicidal Tendencies, Da Killing of Da Pigs by Da Yoopers, Chokin this Pig by Eminem, Squeal Like a Pig by The Reverend Horton Heat, Filth Pig by Ministry, American Pigs by The Angry Samoans, British Pigs- The Price of Royalty by One Life Choir, PiglnCheez By Aphex Twin, Blue Christmas by Porky Pig and of course, Pigs on the Wing by Pink Floyd.

Once a week, over the next three weeks, we played Pig Music to Pig Wings at Mass General Hospital. This allowed us time during the week to relax and listen music with the steadily differentiating bone precursor cells. We started with what we referred to as a Dynamic Seeding Musical Bioreactor. Getting cells deep into constructs is common quest for many in the tissue engineering field. The constructs are very porous and it was hypothesized that the irregular vibrations of the music might assist in the distribution and physical embedding of the cells The into the construct. Vibro Transducers, generously donated by Acouve Laboratories, were intalled in a 37 degree Celsius incubator. The Synthecon Bioreactor vessels were then stuck to these vibrating plate speakers. Inside the vessels were the wing shaped polymer constructs (about 4mm thick) and a rich sample of Mesenchenal stem cells (each cell

 \sim 15 thousandths of a millimeter in diameter.) Pirate MP3s were played. Scientists, artists and stem cells took moments of repose together.

Alteration of Sculptural Morphology was noticed early on as the wing shaped biopolymers curled up like fried corn chips after the first few songs. Not surprisingly, the wings visibly 'danced' to the music both during the early seeding of the biopolymers and on their following weekly exercise regiments.

Bouncing and twisting, stretching and jumping, the Pig Wings took flight. After the incubation period had finished, some of the Musically Entertained Pig Wings were sent to histology to be compared to the Pig Wings whom had been Musically Deprived. Considerable differences in cells count, tissue morphology and distribution throughout the construct ascertained. Although application of music to growing tissue cultures was informal and nonrepeatable, our observations and the results of the histological comparison lead us to postulate that Pig Music may have a curious effect when applied to Pig Tissue in Vitro.

Scientific Perspective

By Kylie M Sandy

In the Pig Wings project, mesenchymal cells (bone marrow cells) from pigs are grown over bioabsorbable poylmers. The scientific aspect of the project is engaging an artisitic medium, to investigate both the movement of bone cells within the 3D scaffold of the polymer, and the occurrence of calcification within the polymer. Future research will include quantitative and qualitative accounts of the amount of calcification in the polymers, when they are subjected to sound waves. Findings have a potential application to orthopaedic science and tissue engineering.







In MMMM...(Macro/Micro Music Massage), we, the public, are invited to join in the process of sonic performance for cells in culture. Please engage your living unfamiliar relatives. Here is your chance to massage various living tissues or organisms without getting your hands dirty. We, as fleshy flasks of living culture, are also invited to become part of the experiment by vocally vibrating each other's rear ends at the same time.

r Pidings This Pid (1 in Two ButtVibe lounge recliners are placed facing each other on opposite sides of the room. The chairs massage according to sound output miked from the vocalizations of the person in the opposite chair. This can include voice and instruments/noisemakers. The same signals are sent to neighboring vibrating plate speakers applied to various lifeforms. The organisms will bounce, splash, stretch, bear down and/or jump to attention in response to the audio source. Please Feel Free to Sit Down and Talk to the Living Specimens!

Video of reclining volunteers and their life-world mirrors dancing on biopolymers is projected above and behind the volunteers. This functions as a closed circuit and very local vibro-videophone for talking to various kinds of strangers. We have here a real time, multimedia, multi-species erotic continuum of sonic jostling. We also have the ability to record a certifiable non-repeatable effect through bioassay of public play. Please record any data you might have amassed during your research in the communal lab books provided.

Public Knowledge Purpose: My personal favorite artistic offering to public experience is the reinsertion of fun for fun's sake into the social. I know that sounds simple and naïve. It is. Vibrating chairs are titillating. The idea of helping strangers in public liven each other's bodily experience shamelessly in a temporary suspension of moral standards is my call to duty. It's something to do while waiting for the AIDS vaccine. At the same time, the conjoining of the microcosm and the human body, so often forgotten in the workaday world, is emphasized. Simple assays could show alterity of cells due to vibration, which can be an effective comparative aid in analyzing human facial response patterns to mechanical tickling and vibro-erotism in general. This sensual experience could abstract our importance as selfcentered entities by focusing on bounce as a form of transient existence. In other words this is art and tech lite, public hedonism and unashamedly so. Sit Down and Extrapolate!

Philosophy of Science Purpose:

If our research into the effects of sonic space are progressing so neatly, why the project an interactive purpose experiment. Next If our research into the effects of sonic spectrum vibrations are progressing so neatly, why then is the next stage of this project an interactive public event? MMMM... is an artistic experiment. No hard data is expected to arise. This in no way limits potential insights into the natural world that might stem from MMMM... Most artistic products, if shaken well, exude scientific data as a by-product. Unfortunately, there are often strong and contentious reactions to crossdisciplinary activities. It is almost as if breadth itself were a Viva Tactility! kind of blight on the stability of taxonomy. If labels and classifications are more than mythic, faith based logics of the day, then they shouldn't have such a phobic reaction the birth of hybrid concepts and complex admixtures. With a little grant money, this too can be reduced to its fundaments. Tame All Anomalies!

Artistic Purpose: I am a rather insular little maniac. I avoidance. Dialogical
avoidance. Dialogical
unsporting voyeurism of which both
scientific objectivity and artistic appreciation are prone to.
This bodily bi-directional communication is both remote
and deeply interpersonal. It should
remind us of our corporeal fleshing
and, by proxy, our relations

deadly STDs, this is perhaps a reflection of the traumas of libidinal economizing for personal survival. The vibratory arts are highly underrated 1271111 due to fears of lost productivity.



HO ENELLO

Gardy Lool El Duck

Hot atallable.

not availab

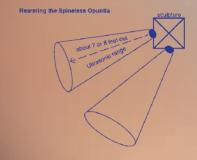
Hot available





AMY YOUNGS

http://www.accad.ohio-state.edu/~ayoungs



The plant inside this device is both interactive with people and protected from them. Its metal armor closes up when approached and opens when people move away from it. Through cloning and micropropagation technologies, humankind has engineered creations such as the Spineless Opuntia, a cactus that lacks its original defense mechanism against those who eat them. This sculpture embodies my impulse to protect this vulnerable, human-engineered creation. But it also reveals the folly of protection in its heavy reliance on technology.

Rearming the Spineless Opuntia – 1999 (60"x30"x30") Live Spineless Opuntia cactus, electronic components – including ultrasonic sensors and microprocessor – motor, copper, steel, aluminum and rubber.



During the last thousands of years humankind has tried to manipulate Nature. Today's dogs, cats, horses, and crops are evidence of what has been achieved by artificial selection. It is remarkable that the understanding of hereditarity and evolution is so recent, when our ancestors were using it empirically for so long. In 1953 the molecular basis of hereditarity was disclosed as the structure of DNA was revealed by Watson and Crick. In the last 50 years significant scientific advances have been made, allowing the modification of life in an extremely controlled way. Biotechnology was born to explore these new tools for the benefit of humankind.

However, the remarkable tools of modern biology are seen with hope and fear, simultaneously. It is becoming possible to develop new therapies for uncurable diseases, but at the same time the public fears the misuse of this powerful technology. As a consequence, words like *transgenic*, *genome*, *clone* and *stem-cells* have spread from scientific publications into the mass media. As society becomes aware of biotechnology, with all its hopes and fears, artists have started to include references to biotechnology in their works.

MARTA DE MENEZES

Furthermore, biotechnology offers the opportunity to create art using biology as new media. We are witnessing the birth of a new

form of art: art created in test-tubes, inside laboratories.

My work has been focused on the possibilities that modernbiology and genetic research offer to artists. I have been trying not only to portrait the recent advances of biological sciences, but to incorporate biological material as new media: DNA, proteins and cells offer an opportunity to explore novel ways of representation and communication. Consequently, my recent artistic activity has been conducted in research laboratories.

Being an artist, with no formal training in biological sciences, I always have to start by learning the jargon and techniques in use in the laboratory. With time I learn the possibilities and limitations of the experimental systems available. At that point I can start producing biological artwork.



NucleArt

In NucleArt I am using DNA labelled with fluorochromes to paint the nuclei of live human cells. I want to explore the relationship between the object and the observer. The artworks are live human cells painted with DNA. However, in order to be adequately observed they have to be killed. Like in many scientific subjects, from the Eisenberg's principles to anthropological studies, frequently the observation disrupts what is being observed.

Chromosomes are made of DNA, a complementary double helix, and are localised in the nucleus of cells. Normal human cells have 46 chromosomes: females have 23 represented twice, including two X chromosomes, and males have 22 represented twice plus an X and a Y chromosome. The position of chromosomes in the cell nucleus is determined in part by certain rules. For example, some chromosomes tend to stay closer to the periphery of the nucleus while others are more commonly found towards the centre. With this information, it is already possible to predict, to a certain extent, where chromosomes should appear, and to paint them accordingly. However, there are still many uncertainties concerning the position of chromosomes in the cell nucleus. In fact, one of the topics being researched in Ana Pombo's laboratory, where the project is being developed, is how different human chromosomes interact with each other.

In the NucleArt project I explore new possibilities by adapting cell biology techniques to the production of art. I combine the knowledge of the relative position of the chromosomes with the capacity to use DNA to paint each one of

the chromosomes specifically. The technique is known as Fuorescence In-Situ Hybridisation (or FISH) and can also be used to visualise segments of chromosomes or even single genes. Groups of chromosomes can equally be stained with the same colour. In this way, it is possible to create relatively controlled images where some or only one chromosome is painted with or without portions of it in other colours. The resulting artwork requires the use of a confocal laser scanning microscope in order to be visualised.

All the images I have been creating are analysed by scientists as they might provide clues for a better understanding of how the human nucleus is organised. In fact, one of the objectives of all my projects is the demonstration that artists can work in research laboratories alongside scientists in collaborations leading to advances in both art and science.

The artworks are exhibited using computer projections in order to convey the three-dimensional structure of the human nucleous.

Functional Portraits

For years artists have been attempting to portrait not only someone's appearance, but also how the person is. The personality of the model can be conveyed by elements of the pose, the setting and even the technique used by the artist.

Science has developed powerful tools to image the interior of the body. Since Roentgen's discovery of X-rays, one can easily see what is hidden behind the skin. Today, new imaging technology allows better visualisation of both biological morphology and function.

Functional Magnetic Resonance Imaging (fMRI) of the brain permits direct visualisation of the brain regions that are active in real time, while the subject is performing a given task.

In this project I have been attempting to create *Functional Portraits* by imaging the brain function of the model, while performing a task that characterises herself or himself. I have been using fMRI equipment more powerful than the ones used for medical diagnosis in order to achieve better images. The first portraits I have been producing are 'Patricia' with her brain activity while playing the piano and a self-portrait with my own brain function while drawing.

I am now planning, as a development of Functional Portraits, to paint the brain by manipulating its activity. With the knowledge of the brain regions that are activated by certain tasks or stimuli, it is possible to design a number of simultaneous tasks and stimuli that will achieve a complex brain activity pattern. In other words, by planning a defined set of tasks it is possible to "paint" a defined pattern of brain activity. Although the artwork has a short lifespan - as long as the subject is performing the tasks - it is possible to document it by means of fMRI. It is a case where it becomes possible to create art by simple thought.

Proteic Portrait

Proteins are frequently as beautiful as contemporary sculptures. To explore a computer database of protein structures using software and hardware allowing three-dimensional visualisation is like exploring an art gallery.

I decided to take advantage of the visual opportunities offered by structural biology in order to create a self-portrait using proteins as art medium.

Proteins are made of 20 different aminoacids, each one can be represented by letter (one-letter code). As a consequence, it is possible to use that convention to design a protein whose aminoacid sequence corresponds to a name. However, interesting three-dimensional conformations are only seen when the protein is over a given length: very short peptides adopt linear structures relatively uninteresting. As a consequence, my professional name – Marta de Menezes - would be too short for an interesting conformation. However, as portuguese people tend to have very long family names I could design a protein with my full name, the marta protein:

MARTAISAVELRIVEIRDEMENESESDASILVA GRACA

Using computer databases it is possible to confirm that there is no known protein in Nature with such aminoacid sequence. In fact, it is even possible to identify the natural proteins most similar proteins to marta. Computer modelling also creates several possible conformations for marta, based on the structure of similar aminoacid sequences in known proteins. However, the exact conformation of marta, can only be determined experimentally by solving its structure using nuclear magnetic resonance (NMR) or crystallography.

The proteic portrait will only be finished when the true structure of *marta* will be uncovered.

Acknowledgements

NucleArt is a collaboration with scientist A. Pombo, and helpful advise from S. Xie and S. Martin at the MRC – Clinical Sciences Centre, Imperial College, London. Chip-Art has insights from C. Goodman and T. Magalhães at the University of California in Berkeley. Functional Portraits have been created with assistance from P. Figueiredo at the University of Oxford.

We live in our heads too much – or at least we think we do. Post-Everything society asks us to disconnect with increasing frequency and we listen, obediently 'losing' ourselves in leisure, consumer and worker fantasies. At the fringes, radical movements like cyberpunk take up same call, transmuting it into a notion of identity as a kind of software and envisioning the society's literal disembodiment. New Age spirituality – seemingly an entirely opposed worldview – strongly continues the Gnostic desire to jettison the decay and inertia of material reality.

HEDKIKR is a free improvising duo. We make sound from an interaction that is heavily weighted toward the physical and the subconscious. It comes from the body, from under the mind – from outside. We like it out there.

Our work at SymbioticA has been literally to put the physicality of our performance under the microscope. The closer technology permits us to look at the world, the harder it is to escape the idea that the time scale of the human universe is too slow. Built on systems that are built on more systems – human perception is at the blunt end of the scale. From the scale's pointy other end, our most minute actions proliferate into a tidal wave of consequences. Our unification of experience is a fabrication constructed out of a vertiginous array of micro-universes.

Bacteria and viruses are where the action is.

We have developed a series of performances analogous to a laboratory culture – with certain environmental conditions and a prescribed duration. Each new performance retains some form of audio or visual residue from the last, creating its own micro-history.

It's Experimental music – we hope to justify the capital E.



HEDKIKR:

BIOFEEL > SYMBIOTICA > VIVOARTS

his project is a joint project between SymbioticA and the School of Architecture and Fine Arts, UWA.

Adam Zarersky B. Oron Catts.

In first semester 2002 SymbioticA offered for the first time a hand on course in Art and Biology. Adam Zaretsky, a visiting research fellow in Symbiotic was the driving force behind this course, drawing on his experience in running art and biology courses and workshops in San- Francisco State University and The School of The Art Institute of Chicago. Dubbed VivoArt, this course was delivered by Adam Zaretsky and Oron Catts and involved both practical and theoretical sessions. Students received hands on experience in Molecular Biology (inserting a gene from a jellyfish (GFP) into bacteria), Tissue Culture, Developmental Biology, and more. The course also extensively covered issues related to the ethics of using living systems for human centric ends with invited speakers from the zoo, animal research ethics, scientists and artists. Some of the students' works is presented as part of BioFeel. SymbioticA , University of Western Australia

VIVOARTS



VivoArts student composition

Students: Donna Glasson, Margaret Heenan, Anisa Hirte, Barbara Kletnieks, Emily Green, Matt Marchment, Ruth Jeffery, Gill Phillips, Zoe Saleeba. Kelly Scurr, Kelli Sharp, Catherine Traicos, Lauw Sauw Ting, Cynthia Verspaget, Carla Webster Unaffiliated Synchronous Collaborators: Poppy van Oorde-Grainger, Tanja Visosevic

DNART

The installation 'DeoxyriboNucleicArt" is a work in progress. This work engages with the processes used in Recombinant DNA technologies as new art marking processes and the use of living material as new art media. Creative interpretations and applications of recombinant DNA processes enable the encryption of extra biological material derived from inanimate and aesthetic sources for use as synthetic DNA. The inanimate sources used in this installation are fragments derived from biotech industry company warehouses, laboratories and research facilities. When synthetic DNA is vectored into the genomes of living organisms such as Escherichia coli bacteria, it is incorporated into the genetic makeup of the organism. The loci of such genetic transformation can be seen as sites of permeable aesthetic exchange, between innate and living material. Living entities comprised of encrypted extra biological material embody a new medium of "in vivo" art expression. Appreciation as well as apprehension of such permeable interrelationships between all things at a genetic level is made fecund by the experiences provided by such new art media and processes.

Acknowledgements:

University of New South Wales, College of Fine Arts University of Newcastle SymbioticA ,University of Western Australia, Gary Cass

BIOFEEL ACKNOWLEDGEMENTS:

Professor Miranda Grounds, Dr Stuart Bunt, Directors of SymbioticA, School of Anatomy & Human Biology, University of Western Australia;

Graeme Jones & Brad Hope from Coherent Life Sciences. Cornelius Nienaber Greg Cole -Scientific Glass Blower from the Department of Chemistry, UWA.

Artists, Marcus Canning and Sohan Hayes for designing and constructing *PC2* (SymbioticA Central Laboratory).
Nguyen Ly, Image Acquisition & Analysis Facility, School of Anatomy

Et Human Biology, University of Western Australia; Will Axton & Glenn Tweedie from Profile Digital All of the good people in the School of Anatomy & human Biology for their help and support.

Jane Coakley, SymbioticA's Coordinator and Producer.

Dr. Joseph Vacanti,
The Tissue Engineering &
Organ Fabrication
Laboratory, Massachusetts
General Hospital, Harvard
Medical School;
Kylie Sandy and Dr Stuart
Hodgetts, School of Anatomy
& Human Biology, University
of Western Australia

Dr. David P. Martin, TEPHA Inc. Cambridge Massachusetts;

Dr. Hidetomi Terai, Dr. Didier Hannouche, Dr. Julie Fuchs and Alec Sevy, The Tissue Engineering & Organ Fabrication Laboratory, Massachusetts General Hospital, Harvard Medical School; Dr Frederic Gimenez, MIT Bioengineering Department:

Bec Dean, PICA

Julia Reodica, Artist & Laboratory Technician -Exploratorium San Francisco.

Peter Macintosh

Guy Ben Ary:

Born in USA (1967), lived in Israel and Australia. Currently living and working in WA. Manager of the Image Analysis and Acquisition Facility (IAAF), School of Anatomy and Human Biology, UWA. Specialising in light microscopy, biological and digital imaging. Member of the Tissue Culture & Art Project (joined in 1999). Joined SymbioticA – The Art & Science Collaborative Lab in April 2000. Trained in programming, web development & Law (LLB).

André Brodyk:

Bio artist born in Adelaide Australia Currently PhD candidate at the College of Fine Arts University of New South Wales MFA from COFA UNSW Research interests centred on recombinant DNA technologies and processes and the use of living material as new art processes and new art media. Currently investigating the use of synthetic

BIOFEEL-BIOS

DNA via art based encryptions. Artist in residence at SymbioticA research laboratory UWA. Undertaken research in microbiology laboratory at University of Newcastle. Australia.

Dr. Stuart Bunt:

Co-founder of SymbioticA, the first art and biology lab situated in a science department. Have consulted and lectured on the nexus between Art/Science and Technology, exhibited in Ars Electronica and collaborated or helped produce a number of biotech art pieces revolving around emergent technologies in the biosciences. Background in science (developmental neuroscience lab. D Phil in Natural Philosophy, Oxford), and the arts (Director/co-founder SymbioticA). Senator at the University of Western Australia, chief executive biomedical software spin off company, Paradigm Diagnostics, and founder of the Image Acquisition and Analysis Facility, UWA.

Marcus Canning:

Marcus works and collaborates with many different people in many different ways. Most recently he has been busy bee as a designer for the 'Shishka-Car' spectacle at the Adelaide Festival 2002, and as creator of the video work and inflatable set used in Buzz Dance Theatre's 'Cave' production, which has just toured to Korea. He curated the 'Now You See It' window installation exhibition in Midland which is still running, and started in April as the Director of the Artrage Festival which kicks off in October. Previously he was Creative Director of the Awesome Festival's regional programme. The first pneumatic soft sculptural work he undertook was a balloon snake created in collaboration with all the kids in Kalumburu - the most remote community in the Kimberley. He has an incessant and never-ending video opus which will one day crawl gasping into the light of day. It is called 'Dough-Boy'. It features a cosmic chef deity who floats through space and has a small white rat living in his mouth.

Oron Catts:

Tissue engineering artist. Born in Finland, lived in Israel and Australia, Co-Founder and Artistic Director of SymbioticA - The Art & Science Collaborative Research Laboratory at The School of Anatomy & Human Biology, University of Western Australia. Founder of the Tissue Culture and Art Project (1996). Research fellow at The Tissue Engineering & Organ Fabrication Laboratory, Massachusetts General Hospital, Harvard Medical School (2000-2001). Trained in product design, and specialized in the future interaction of design and biological derived technologies.

Phil Gamblen

Born in the UK in 1964. Migrated to Canada in 1966. Trained and worked as a gem cutter in the 1980's. Re-settled in WA in 1991 after two years of travel.

Graduated from Claremont School of Art in1996 and Curtin

University of Technology in 1998 with an Honours Degree in Fine Art, majoring in sculpture. Current artworks utilize motion and light to investigate technological aspects of today's culture, the overlap of art and science and the re-use of obsolete and discarded materials.

Sohan Hayes:

Sohan completed a degree in Fine Art at UWA, graduating 1997. His art practice spans a diverse array of mediums, some of them being kinetic sculptures, performance work, video, installation, sound and CG character animation for CD-ROM games. In recent years with the Awesome Children's Festival regional program Sohan has travelled to various communities around Western Australia, working with young people to create special events and artworks.

Tom DeMarse

Tom DeMarse is a postdoctoral researcher in the Biomedical Engineering Department at Georgia Tech. His primary research interests include the study learning and memory invitro and invivo. He has worked with Steve Potter for over two years on the Animat Project whose goal is to create a hybrid animal using mult-electrode array technology in which a biological brain that is cultured invitro is interfaced and controls a computer/robotic body.

Marta de Menezes

Marta de Menezes is a Portuguese artist (b. Lisbon, 1975) with a degree in Fine Arts by the University in Lisbon, and a MSt in History of Art and Visual Culture by the University of Oxford, In recent years, she has been exploring the interaction between Art and Biology, working in research laboratories demonstrating that new biological technologies can be used as new art medium, and proving that laboratories can be art studios. Besides researching into new ways to create art, Marta de Menezes is also an accomplished artist using

traditional media, with paintings frequently representing insights from scientific research.

Darren Moore

Percussionist and a composer, born in the UK in 1974. From 1981 lived in Perth after a family immigration. He studied music at the WA conservatorium graduating in 1997 with Bachelor of Music. Between 1998 - 2001, Darren lived &t worked professionally as a musician in London. Currently Darren leads local avant guard jazz group - 'Open Source Project' as well as performing in Hedkiker with Lindsev Vickerv.

Steve M. Potter

Steve M. Potter is the product of an artistic mother and a scientific father, who fostered both creativity and curiosity. As a result, he is perhaps more interested in the aesthetics and presentation of scientific data than most scientists, eager to make it interesting for the general public. He got his undergraduate degree in biochemistry at the Univ. of California, San Diego, and his PhD in neurobiology at the Univ. of California, Irvine. He worked as a postdoctoral scientist 8 years at the California Institute of Technology, developing tools to study living neuronal networks. He is now a professor of Biomedical Engineering at Georgia Institute of Technology in Atlanta. More info http://www.neuro.gatech.edu/potte

Alexander C. Shkolnik

r.php

Alexander C. Shkolnik is an undergraduate at Emory University, Atlanta, GA, graduating with a B.S in neuroscience and behavioral biology and a joint B.S / M.S in computer science and mathematics. He is currently working on his masters thesis as a research fellow in Steve Potter's lab. Interested in merging the fields of neuroscience and computer science, Alexander hopes to continue his academic career in Artificial Intelligence.

Ian Sweetman

Through an eclectic and undistinguished career lan Sweetman is uniquely unqualified in, but has at one time or another earned a living from: photography. bacteriology, pulmonary physiology, bass playing, record production, sound engineering. neurobiologly, forensic anthropology, maths, applied computer science, network administration.artificial intelligence, strange art projects involving fish and robots and. tentatively, haptics. He still does not know what he wants to do with his life, but if he ever gets paid what he thinks the world owes him, travelling around the world with a bicycle, a tent and a credit card is a strong possibility.

Lindsay Vickery

Composer/performer Lindsay Vickery's music includes works for acoustic and electronic instruments in interactive. improvised or fully notated settings, ranging from solo pieces to opera and interactive video. He has been commissioned by numerous groups and performed in Holland, Poland, Norway, Germany, England, the Phillipines, the USA and across Australia. Lindsay has been artist-in-residence at STEIM (NLD), HarvestWorks (NYC), LACMA (LA), the University of Illinois and the MATA festival (NY). Vickery is a lecturer at the WAAPA@ECU in Perth. He was a founder member of Magnetic Pig, GRIT, HEDKIKR and LA-based multimedia group Squint.

www.magneticpig.iinet.net.au/lv/lv .html

Amy Youngs

Amy M. Youngs exhibits mixed-media interactive sculptures nationally and internationally. Reviews of her work appear in the Chicago Reader and Artweek and her articles have been published in Leonardo and Nouvel Objet. She has lectured nationally, including, California State University, Long Beach and the Massachusetts Institute of Technology. She was awarded an Individual Artist

Fellowship Grant from the Ohio Arts Council in 2002. She received a full Merit Scholarship to study at The School of the Art Institute of Chicago, where she completed her MFA in 1999. Youngs is currently an Assistant Professor of Art at The Ohio State University.

Adam Zaretsky

One of the world's foremost Microinjection Food Science Researchers, Zaretsky practices garage embryology, parasitology and glossolalia as a perpetually rotating academic at the International University of Pataphysics. In 2002-2004 he will be teaching VivoArts in Neil Rolnick's Electronic Media, Arts, and Communication department at Rensselaer Polytechnic Institute. The class focuses on all of the living arts, including but not limited to: Environmental Art Installation. Radical Food Preparation, Performative Pet/Domestic Animal Relations, Science Fiction Enactment, Art and Science Co-Laboratory and Licentious Body Manipulation Arts. Rumor has it that Zaretsky met with the illegitimate brother of US President George W. Bush, Osama bin Laden at a cultural summit in the Cayman Islands, whereupon Osama stated: "the axis of benevolence *is* soft parasitology."Contact: injector@emutagen.com

Ionat Zurr:

Wet Biology art practitioner. Born in England, lived in Israel and Australia. Artist in residence in SymbioticA - The Art & Science Collaborative Research Laboratory at The School of Anatomy & Human Biology, University of Western Australia. Co-Founder of the Tissue Culture and Art Project. Research fellow at The Tissue Engineering & Organ Fabrication Laboratory, Massachusetts General Hospital, Harvard Medical School(2000-2001) Studied photography and media studies, specializing in biological and digital imaging, as well as video production.





Eye

As I sat on the church pew this morning waiting for the Christening service to begin, I found myself in the midst of an in-depth ocular exploration of the church's interior architecture. This was quite a pleasant experience after being somewhat bemused by the massive construction site banner assaulting the external skin of the building. As my gaze wandered from window to window, painting to painting, buttress to buttress, an excerpt from a quote came to mind; "The eye seduces the imagination".

While pondering this little snippet I continued my visual exploration seeking out the wooden or stone partition in the church. I smilled when Father Ted requested that we, as a group, denounce Satan; I couldn't help it. My cat's alias is Spawn of Satan and I had a mental image of a Garfield influenced crucifixion on the back fly-wire screen. It may have been my backlog of Catholic induced guilt (it resurfaces whenever I enter a church) but I had a terrible fear of being struck down by a bolt of lightning. I had hoped that a piece of mesh would shield me from the scrutinous gaze of the clergy; it didn't happen. However, the rather tall man sitting on the pew in front appeared to do the trick. (cont...)


SCREEN

Screen:


Device to shelter from heat, light, draught, observation; mesh over doors to keep out insects; wooden or stone partition in church; shelter, protect from detection; scrutinise, examine for potential motives; examine for presence of disease, weapons, etc; white silvered surface on which photographic images are projected.

(Collins Pocket Reference English Dictionary, 1988; p. 430)

pauline williams




...loading...





every time i look into his/her eyes it's like i'm looking into a mirror i'm so glad it's over i've never felt this way before you don't understand me the way he/she does i know what you're thinking we have a spiritual connection i never want to leave here why does it hurt so bad? it's just like a fairytale















In formulating the curatorial premise for Screen I had considered the eye as the receptor of lived and cinematic experiences. The ocular nature of image gathering is the focal point of the bodily process and is representative of the 20 media based works shown at the various exhibition sites in and beyond Perth.

drawn to the eye as seducer of the imagination. Sight and mind, or rather the processes of sight and recognition, seem virtually impossible to isolate from each other. I feel that it is the eye via recognition that seduces the imagination. Considering the infinite number of images that pass through the body's processes of recognition, one may question; how does the eye, operating as receptor, decipher the images that make the journey along the numerous optic pathways to the brain for codina, decodina or storage? According to the Hitchhikers Guide to the Galaxy, we may have brains the size of a planet, even so, is that big enough to contain the massive process of our continuous ocular dialogues?

My thought process has been interrupted by the melodic buzz of a moth bouncing against the light globe. It must have happened across the demonic slash in the fly wire, the remains of Spawn of Satan's latest possession. If it were not for the mosquitoes siphoning a steady flow of blood from my ankles it would have been quite an ambient

IMAGE:

In his essay *The Image Matrix* "Analog is having a burial and digital is dancing on its grave", Arthur Kroker states.

"...sliced through and diced, combined and recombined the body is an image matrix...the image maintains the pretence that it has something to do with the history of the eye precisely because its real electro-optical history focuses on the shutting down of the eye of the flesh and the opening up of the residual eye of the dead code...the image archive is reduced to the steady flicker of the cybernetic code...perfectly preserved, perfectly coded, always retrievable...".

Welcome to the mainframe!





The demonic slash seems to have also allowed easy access to a rather caused a distinct change in the moth's melody via the now pendulous windchime. The cacophony of moth and chime is developing a sound not dissimilar to the ping of the ultra sound as it isolates a section of body to image. Definitely an intriguing ocular exploration of fleshy interior architecture but I making of another exhibition beyond Screen and perhaps not a spend too much time on.

Within the film *Matrix* (1999), Morpheus introduces Neo to his 'true reality'.

"This is the construct. This is our loading programme...what you see is your residual self-image, a mental projection of yourself, of your digital self. The twentieth [twenty-first] century exists now as a neuro interactive simulation, that which we call the matrix" (Matrix, Wachowski, 1999).

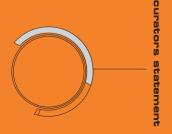
For the viewer the matrix, the main frame, exists as a binary code as seen from the mother ship (the vehicle of desolate reality). Within the mainframe the motion of metallic green digits continue on their vertical voyage with no apparent destination. As with the *Matrix* the boundaries between technology and lived experience blur to the point where the bodily construction of our self-image move beyond the 'residual self-image' to the real. This notion forms the basis of my premise for Screen and pre-empted the participating artists' ocular investigation into the blurring of these boundaries. The result is a diverse critique of the cinematic and lived experiences that permeate our 'paramount realities', our sense of the world.


Kroker goes on to state:

"It is our future to disappear into images, not only into those external image screenings cinema, T.V, video, digital, photography, but also into those image matrixes that harvest human flesh, MRI & CT Scans, and thermology".

The screen as a permeable membrane, has in a sense transcended its physicality, it has been stretched to almost transparent, no longer simply the white silvered surface on which photographic images are projected.

The participating artists and I have endeavoured to undertake an investigation into these issues in relation to cinematic and lived experiences. What you experience at the various exhibition sites are independent interpretations of the eye, image and screen.













When I grow up I want Be an army solger. I will belin was. When I'm not working oll slepin.

midland/myer













They're in the shed. On the top shelf next to the car polish.


Maybe Rob an that wanna come.

I'll give em a call ay

Cn you get the esky while you're out there love?



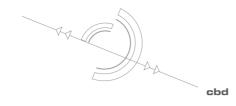
















kind support of the City of Perth, Humanities Division,School of Art, Curtin University of Technology, John Curtin Gallery, John Curtin Centre, MYER Forrest Chase, School of Media, Communication Central TAFE. spECtrUm Gallery and BEAP.

The State of Western Australia has the Lotteries Commission.

Pauline would like to thank the following people for their endless support and encouragement (and support and encouragement (and tolerance): constant advisors
Paul Thomas, Professor Ted Snell,
Dr. Ann Schilo and Barbara Cotter;
also: School of Art, John Curtin
Gallery Staff, Elaine Seymour,
Ricky Arnold, Robert Wootton,
Sharon Flindell, Helen Curtis,
Gail Cameron, Predrag Delibasich,
John Van Ruelen, Bec Dean,
Rob Finlayson, Brogan Bunt,
Michelle Glaser, my family and the
fabulous participating artists.

Artist Biographies are available via the BEAP website: www.beap.org

The good Dr. Pancoast would like to acknowledge the grand closet sound by Trevor Hilton and illustrations by Helen Smith, Gina Moore and Richard Giblett. The many facets of the Doctor's Closet were photographed by Robert Frith.

From an idea developed with Nic Beames. With perfromers Neal Lucanus and Fiona Cornelisse

David Brazier would like to thank Andrew Hill, Tim Burns, Ryan and Ben for their assistance in the construction of *Carpet Animation*.

performer, contributing writer: Erin Hefferon, sound: Rick Mason, Lindsay Vickery, programming The Australia Council, Derek Kreckler at WAAPA's centre of Art and Technology

acknowledgements

All the parties of BEAP 2002 would like to thank the following sponsors and supporters of BEAP 2002 for their kind assistance and contributions.

Principal Partners of BEAP 2002

John Curtin Gallery, Curtin University of Technology CAiiA-STAR

CAiiA - University of Wales College, Newport, UK

STAR - University of Plymouth, UK

SymbioticA, University of Western Australia

JumboVision International

Principal Sponsrs of BEAP 2002





The project has been assisted by the Commonwealth Government through the Australia Council, its arts funding and advisory body.





































IMMERSION would like to thank for their support:









The project has been assisted by the Commonwealth Government through the Australia Council, its arts funding and advisory body.





With Kind assisatnce from The Lawrence Wilson Art Gallery









BIOFEEL would like to thank for their support:



The project has been assisted by the Commonwealth Government through the Australia Council, its arts funding and advisory body.



















































SCREEN would like to thank for their support:









